

Addendum No. 2
Bus Station Electronic Display Signage

DATE: November 16, 2022

RE: Attached OCE Specs and Sample Stops

































































Bus Stop Order: 19

Bust Stop ID: 2040























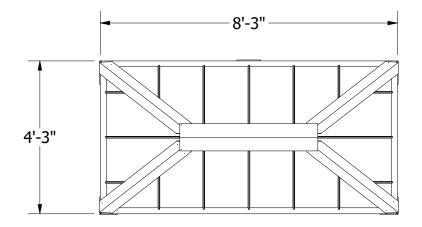




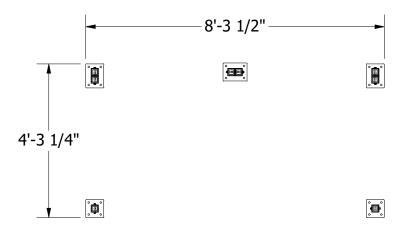


BUS SHELTER

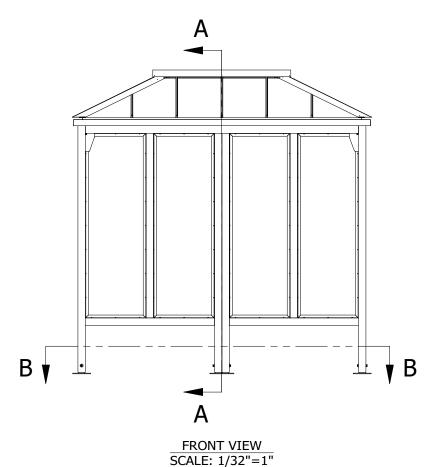
- ALUMINUM STRUCTURE
- 35 SQ FT ROOF
- 3" GUTTERS WITH GUTTER GUARDS
- ENCLOSED TRUSSES TO PREVENT HANGING
- 3/8" HOLES IN MOUNTING PLATES

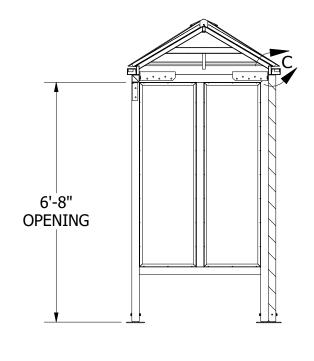


TOP VIEW
ROOF DIMENSIONS
SCALE: 1/32"=1"



SECTION B-B
POST FOOTPRINT
SCALE: 1/32"=1"

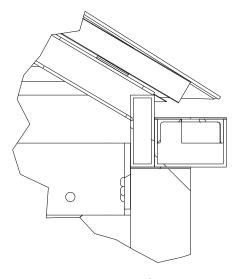




SECTION A-A
SCALE: 1/32"=1"



ISOMETRIC VIEW SCALE: 1/32"=1"



DETAIL C
SCALE: 1/4"=1"

Signature

No Exceptions Noted



P.O. BOX 12849 SALEM, OR 97309

PH: (503) 378-5276

NOTICE: THIS DRAWING IS PROPERTY OF OREGON CORRECTIONS ENTERPRISES AND CONTAINS INFORMATION THAT IS NOT TO BE USED EXCEPT IN CONSIDERATION OF BIDS OR PROPOSALS TENDERED HEREWITH. REPRODUCTION OR COPYING OF THIS DRAWING, IN WHOLE OR IN PART IS PROHIBITED.

BUS SHELTER, 4X8, 3 ENCLOSED SIDES

DRAWN BY
J.SPEIDEL 10/28/2019
CHECKED BY RDL 1/27/2020
ENG APPROVER DATE

DRAWING STATUS

CONCEPTUAL DRAWING FOR CUSTOMER SIGN OFF ONLY, NOT INTENDED FOR PRODUCTION

Please provide comment on conceptual drawing, mark appropriate box below, provide authorized signature and fax to 503-373-1086

Revise & Re-Submit	

MFG APPROVER	DATE				
PRODUCT NO.					
DRAWING NO. 1000362					
SCALE: (UNO) AS SHO	WN	REV:			
SHEET C)F				

				MATERIAL CUT LIST					
SHOP AREA	ITEM	MAS NO	MAS DESCRIPTION	PART DESCRIPTION	LENGTH	WIDTH	THICKNESS	QTY	COMMENTS
METAL SHOP	789-041-00X	BS-MP-01	MOUNT POST	BUS SHELTER - MOUNT POST (SINGLE LEG)	6	6		2	
METAL SHOP	789-042-00X	789-042-00X	DOUBLE POST LEG	BS-MP-02	8	6		3	
METAL SHOP	789-040-00X	789-040-00X	FRONT SUPPORT - 8'	BS-FS-01	91	8 1/2		1	
METAL SHOP	789-045-00X	789-045-00X	BUS SHELTER - PANEL - GLASS	BS-PAN-05	82 3/16	48		2	
METAL SHOP	789-945-00X	789-945-00X	BUS SHELTER - ROOF - 4 X 8	BS-RF-04	96	60		1	
METAL SHOP	789-942-00X	789-942-00X	BUS SHELTER - PANEL - GLASS	BS-PAN-11	82 3/16	45 1/2		2	



P.O. BOX 12849 SALEM, OR 97309

PH: (503) 378-5276

NOTICE: THIS DRAWING IS PROPERTY OF OREGON CORRECTIONS ENTERPRISES AND CONTAINS INFORMATION THAT IS NOT TO BE USED EXCEPT IN CONSIDERATION OF BIDS OR PROPOSALS TENDERED HEREWITH. REPRODUCTION OR COPYING OF THIS DRAWING, IN WHOLE OR IN PART IS PROHIBITED.

BUS SHELTER, 4X8, 3 ENCLOSED SIDES

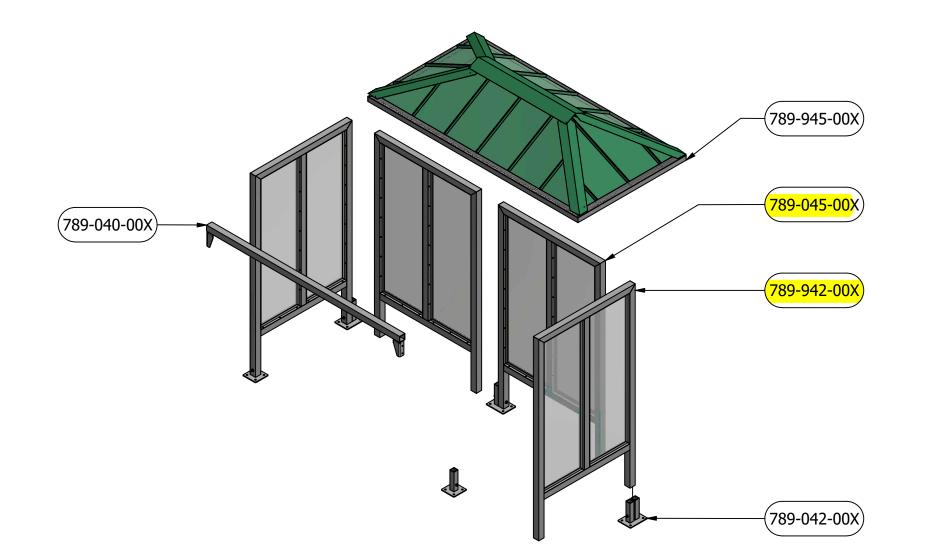
DRAWN BY J.SPEIDEL	DATE 10/28/2019
CHECKED BY RDL	DATE 1/27/2020
ENG APPROVER	DATE
DRAWING STATUS	

MFG APPROVER DATE

PRODUCT NO.

DRAWING NO. 1000362

SCALE:
(UNO) AS SHOWN E
SHEET OF



EXPLODED VIEW: 732-011-006
BUS SHELTER, 4X8, 3 ENCLOSED SIDES
SCALE: 1/32"=1"