SITEWORKS PLAN - GENERAL NOTES

1. NO RESTROOMS ARE PROPOSED IN THIS PROJECT.

2. NO LIGHTING IMPROVEMENTS ARE PROPOSED IN THIS PROJECT.

3. NO UTILITY IMPROVEMENTS ARE PROPOSED IN THIS PROJECT.

4. NO RIGHT-OF-WAY IMPROVEMNETS ARE PROPOSED IN THIS PROJECT.

5. NO TREES ARE PROPOSED IN THIS PROJECT.

6. NO IMPROVEMENTS ARE PROPOSED WITHIN THE ROOT ZONE OF EXISTING STREET TREES.

7. EXISTING IRRIGATION TO REMAIN IN PLACE AND BE ADJUSTED TO ACCOMODATE SITE IMPROVEMENTS.

LEGEND - SITE PLAN

SYMBOL	DESCRIPTION	NOTES
4,4	CONCRETE WALKWAY	NATURAL GREY/BROOM FINISH
× ×	EXISTING LAWN	REPAIR AND RE-SEED DISTURBED EXISTING LAWN
	BOCCE COURT	PERVIOUS SYNTHETIC TURF SURFACE WITH WOOD CURBING
	EXISTING STREET TREES	PROVIDE TREE PROTECTION PER CITY OF WILSONVILLE CODE
	EXISTING HEDGES	10' HEIGHT - PROTECT IN PLACE
	BENCHES	COLUMBIA CASCADE - GREENWAY SERIES
	PICNIC TABLES	COLUMBIA CASCADE - PARKWAY SERIES
	SHELTERS	AMERICAN LANDSCAPE STRUCTURES (ALMOND VINYL SHEATHING & CHARCOAL ROOF SHINGLES) - RECTANGULAR (SIZE PER PLAN)
0	ACCESS POST	UNIVERSAL DESIGN ELEMENT
	SCOREBOARD POST	
	BASKETBALL BACKSTOP	ADJUSTABLE IN GROUND
oo	DOG PARK FENCING	42" HEIGHT WOOD FENCING WITH POWDERCOATED MESH INSERT
	GRAVEL FILTER STRIP	

MATERIAL AREA CALCULATIONS		
EXISTING IMPERVIOUS SURFACE	3,612 SF	
PROPOSED IMPERVIOUS SURFACE	4,420 SF	
PERVIOUS SURFACE & PLANTING	83,765 SF	

EXISTING WATER EASEMENT

SITE TOTAL AREA

91,797 SF



CONTEXT MAP



BOCCE COURT - TURF SURFACE



ARCHITECTURE URBAN DESIGN + PLANNING **INTERIOR DESIGN**

> PORTLAND|OAKLAND SERADESIGN.COM



GREEN

REVISIONS

CHECKED BY: ISSUE DATE: PROJECT NO:

DJ 05/02/2023 2101036

SITEWORK PLAN



BENCH - COLUMBIA CASCADE GREENWAY SERIES

NTS

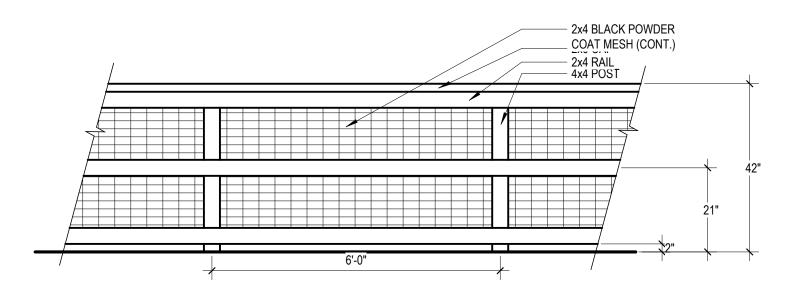


PICNIC TABLE - COLUMBIA CASCADE PARKWAY SERIES

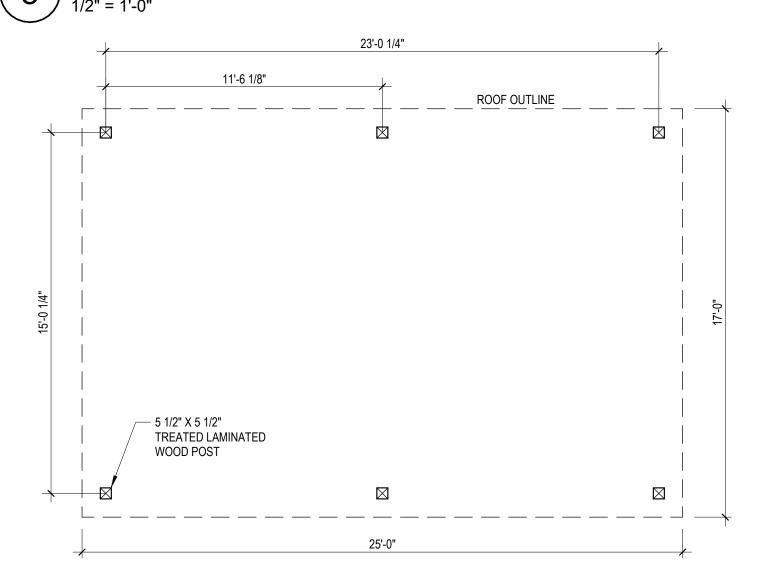


SHELTER - AMERICAN LANDSCAPE STRUCTURES

NTS

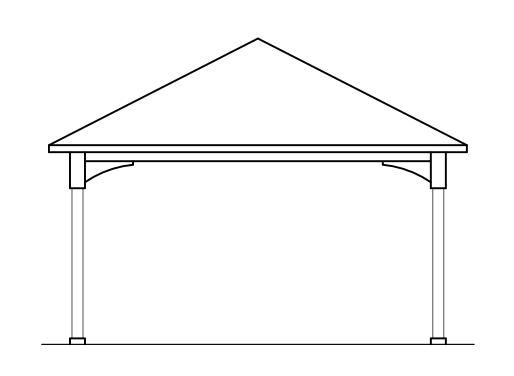


5 DOG PARK FENCE - ELEVATION



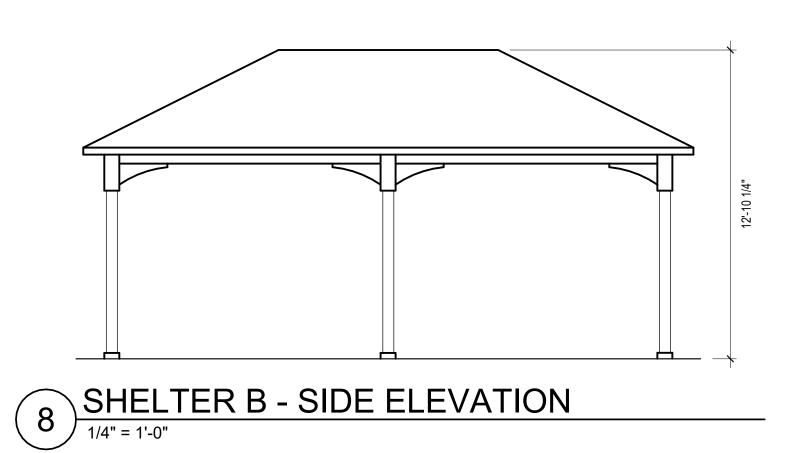
6 SHELTER B - LAYOUT PLAN

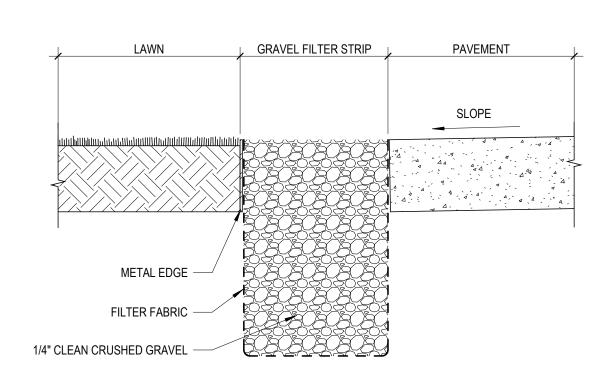
1/4" = 1'-0"



7 SHELTER B - FRONT ELEVATION

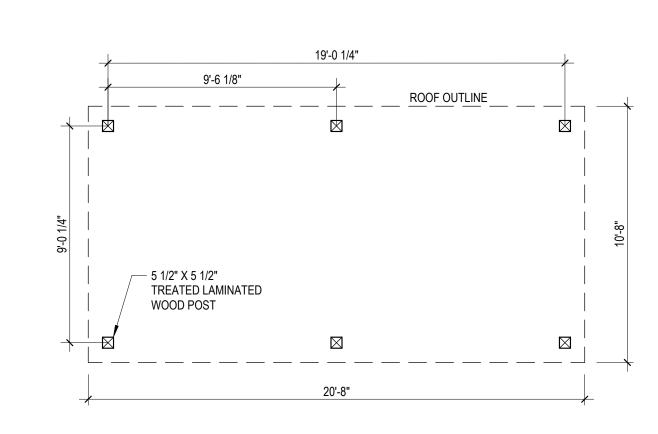
1/4" = 1'-0"





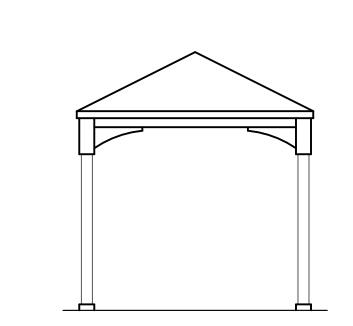
GRAVEL FILTER STRIP

3/4" = 1'-0"



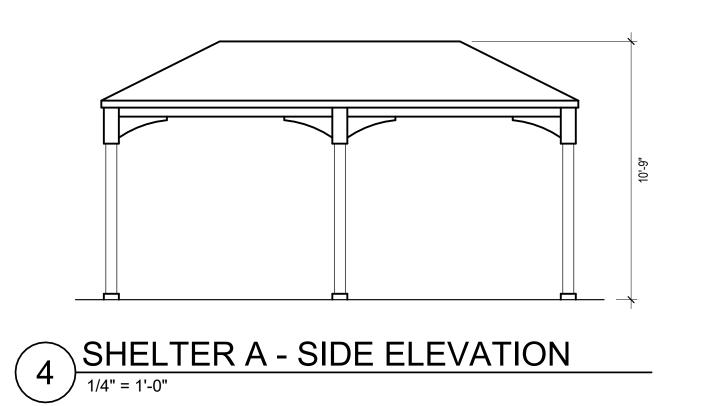
2 SHELTER A - LAYOUT PLAN

1/4" = 1'-0"



3 SHELTER A - FRONT ELEVATION

1/4" = 1'-0"



5 E R A

ARCHITECTURE
URBAN DESIGN + PLANNING
INTERIOR DESIGN

PORTLAND|OAKLAND SERADESIGN.COM

PRELIMINARY OF ROCTOR

EDITH GREEN PARK
ENTER CLIENT HERE

REVISIONS

CHECKED BY: DJ
SSUE DATE: 05/02/2023
PROJECT NO: 2101036

SITEWORK DETAILS

