THE URBAN RENEWAL AGENCY OF THE CITY OF WILSONVILLE

URA RESOLUTION NO. 327

A RESOLUTION OF THE CITY OF WILSONVILLE URBAN RENEWAL AGENCY AUTHORIZING THE CITY MANAGER TO EXECUTE THE SECOND AMENDMENT TO CONSTRUCTION CONTRACT WITH MOORE EXCAVATION, INC. FOR THE 5TH STREET / KINSMAN ROAD EXTENSION PROJECT.

WHEREAS, the Urban Renewal Agency has planned and budgeted for completion of Capital Improvements Projects #1139, 2099, 4196, 4215, & 9155, known as 5th Street / Kinsman Road Extension project (the Project); and

WHEREAS, the Urban Renewal Agency authorized a Construction Contract (URA Resolution No. 314) with Moore Excavation, Inc. ("Contractor") to construct the Project in the amount of \$10,852,526.98 on March 1, 2021; and

WHEREAS, the Urban Renewal Agency desires to amend the Construction Contract with Moore Excavation, Inc. to construct the work described in Exhibit A.

NOW, THEREFORE, THE URBAN RENEWAL AGENCY OF THE CITY OF WILSONVILLE RESOLVES AS FOLLOWS:

Section 1. The procurement process for the Project duly followed Oregon Public Contracting Rules, and Moore Excavation, Inc. has provided an acceptable cost proposal to construct the added work, as described in Exhibit A

Section 2. The Wilsonville Urban Renewal Agency authorizes the City Manager to enter into and execute, on behalf of the City of Wilsonville, a Construction Contract amendment with Moore Excavation Inc. for a stated value of \$215,030.63 in substantially the form as attached hereto as Exhibit A.

Section 3. The Amendment will also incorporate an earlier change order to the Construction Contract ("First Amendment") in the amount of \$6,295.98, for an amended Construction Contract total of \$11,073,853.59.

Section 4. Effective Date. This Resolution is effective upon adoption.

ADOPTED by the Wilsonville Urban Renewal Agency at a regular meeting thereof this 1st day of August, 2022, and filed with the Wilsonville City Recorder this date.

DocuSigned by: Julie Fitzgerald BA974AF3ADE042E...

JULIE FITZGERALD, CHAIR

ATTEST:

DocuSigned by:

Kimberly Veliz E781DE10276B498...

Kimberly Veliz, City Recorder

SUMMARY OF VOTES:

Chair FitzgeraldYesMember AkervallYesMember LehanYesMember WestYesMember LinvilleYes

EXHIBITS:

A. Second Amendment to 5th Street / Kinsman Road Extension Construction Contract

EXHIBIT A

CITY OF WILSONVILLE SECOND AMENDMENT TO CONSTRUCTION CONTRACT

5th Street/Kinsman Road Extension

This Second Amendment to Construction Contract ("Second Amendment") is effective the ______ day of July 2022 ("Effective Date"), by and between the **City of Wilsonville**, a municipal corporation of the State of Oregon ("City"), and **Moore Excavation**, **Inc.**, an Oregon corporation ("Contractor"), upon the terms and conditions set forth below.

RECITALS

WHEREAS, the City entered into a Construction Contract ("Contract") with Contractor on March 1, 2021, relating to the 5th Street/Kinsman Road Extension Project ("Project"); and

WHEREAS, the City entered into a Change Order to the Construction Contract ("First Amendment") with Contractor on December 3, 2021; and

WHEREAS, the City requires additional services which Contractor is capable of providing, under terms and conditions hereinafter described; and

WHEREAS, the City and Contractor anticipate that additional time is needed to complete the Services stated in the Contract and the Additional Services described in this Second Amendment; and

WHEREAS, Contractor represents that Contractor is qualified to perform the Additional Services described herein on the basis of specialized experience and technical expertise; and

WHEREAS, Contractor is prepared to provide such Additional Services as the City does hereinafter require;

NOW, THEREFORE, in consideration of these mutual promises and the terms and conditions set forth herein, the parties agree as follows:

AGREEMENT

The Contract is amended as follows:

Section 1. Term

The term of the Contract is hereby extended as follows: The Substantial Completion Date is extended to January 22, 2023, and the Final Completion Date is extended to February 22, 2023.

Section 2. Additional Services To Be Provided

Contractor will perform the Additional Services more particularly described in **Exhibit B** (Pay Item Detailed Description) and **Exhibit C** (Price Information & Design Revisions), attached hereto and incorporated by reference herein, pursuant to all original terms of the Contract, except as modified herein.

Section 3. Compensation

The City agrees to pay Contractor the unit price not-to-exceed amount of TWO HUNDRED FIFTEEN THOUSAND THIRTY DOLLARS AND SIXTY-THREE CENTS (\$215,030.63) for performance of the Additional Services ("Second Amendment Contract Sum") which, when totaled with the Contract Price with All Approved Change Orders from Change Order No. 1, equals a total not-to-exceed amount of ELEVEN MILLION SEVENTY-THREE THOUSAND EIGHT HUNDRED FIFTY-THREE DOLLARS AND FIFTY-NINE CENTS (\$11,073,853.59) for performance of the Work and Additional Services ("Total Contract Sum"). Contractor's estimate of time and materials is attached hereto as **Exhibit A** (Pay Item Adjustment), and incorporated herein by reference.

Section 4. All Other Terms

All of the other terms and conditions of the Contract shall remain in full force and effect, as therein written. Unless otherwise defined herein, the defined terms of the Contract shall apply to this Second Amendment.

CITY:

The Contractor and the City hereby agree to all provisions of this Second Amendment.

CONTRACTOR:

MOORE EXCAVATION, INC.

|--|

Print Name:_____

As Its:	
---------	--

Employer I.D. No.

APPROVED AS TO FORM:

CITY OF WILSONVILLE

By:_____

Print Name:

As Its:

Ryan Adams, Assistant City Attorney City of Wilsonville, Oregon

DocuSign Envelope ID: 6C079EBE-83A9-4D09-B722-07A9A6B5B0D8

Exhibit A - Change Order #02 Pay Item Adjustment

Existing Pay Item Modification

ITEM	ITEM DESCRIPTION	UNIT	UNIT COST	ORIGINAL QUANTITY	ORIGINAL COST	AMENDED UNIT COST	AMENDED QUANTITY	AMENDED COST	CHANGE IN COST
24	General Excavation	CY	\$20.00	12,492	\$249,840.00	\$20.00	12,520	\$250,400.00	\$560.00
28	12 Inch Subgrade Stabilization	SY	\$24.00	1,170	\$28,080.00	\$24.00	1,850	\$44,400.00	\$16,320.00
33	Rock Excavation	CY	\$35.00	6,000	\$210,000.00	\$35.00	2,500	\$87,500.00	(\$122,500.00)
44	24 Inch Storm Sewer Pipe, 10 FT Depth	LF	\$195.00	94	\$18,330.00	\$195.00	136	\$26,520.00	\$8,190.00
45	2 inch PVC Pipe, 5 FT Depth	LF	\$8.00	7,984	\$63,872.00	\$8.00	974	\$7,792.00	(\$56,080.00)
46	4 inch PVC Pipe, 5 FT Depth	LF	\$14.00	11,857	\$165,998.00	\$14.00	6,840	\$95,760.00	(\$70,238.00)
47	6 inch PVC Pipe, 5 FT Depth	LF	\$20.00	5,432	\$108,640.00	\$20.00	4,200	\$84,000.00	(\$24,640.00)
55	Installing 6 Inch Pipe Under Railroad, 7 FT Depth	LS	\$40,000.00	1	\$40,000.00	\$40,000.00	1	\$20,000.00	(\$20,000.00)
57	Installing 36 Inch Pipe Under Railroad, 7 FT Depth	LS	\$80,000.00	1	\$80,000.00	\$80,000.00	2	\$160,000.00	\$80,000.00
72	Old Castle 5106 Vault	Each	\$11,000.00	9	\$99,000.00	\$11,000.00	5	\$55,000.00	(\$44,000.00)
73	Old Castle 612 Vault	Each	\$12,500.00	2	\$25,000.00	\$12,500.00	1	\$12,500.00	(\$12,500.00)
74	Old Castle 233 Vault	Each	\$3,200.00	13	\$41,600.00	\$3,200.00	12	\$38,400.00	(\$3,200.00)
88	Reinforcement (Kinsman Bridge)	LB	\$3.00	23,304	\$69,912.00	\$2.76	73,000	\$201,480.00	\$131,568.00
100	Reinforcement (5th Bridge)	LB	\$3.00	32,559	\$97,677.00	\$2.76	115,200	\$317,952.00	\$220,275.00
102	Foundation Concrete, Class 3300 (5th Bridge)	СҮ	\$700.00	398	\$278,600.00	\$700.00	424	\$296,800.00	\$18,200.00
109	Reinforcement (Boardwalk)	LB	\$3.00	3,252	\$9,756.00	\$3.00	3,506	\$10,518.00	\$762.00
125	3/4" - 0 Aggregate Base (Tonquin Trail)	CY	\$98.00	176	\$17,248.00	\$98.00	204	\$19,992.00	\$2,744.00
141	Non-Mountable Median - Concrete Street	LF	\$42.00	375	\$15,750.00	\$42.00	399	\$16,758.00	\$1,008.00
142	Non-Mountable Median - Asphalt Street	LF	\$42.00	105	\$4,410.00	\$42.00	130	\$5,460.00	\$1,050.00
148	Concrete Water Quality Curb	LF	\$75.00	2,274	\$170,550.00	\$71.93	2,260	\$162,561.80	(\$7,988.20)
	Total								\$119,530.80

New Pay Items

ITEM	ITEM DESCRIPTION	UNIT	UNIT COST		NIT COST QUANTITY		COST
2000	Bridge Fiber Reinforcement	LS	\$	22,239.36	1	\$	22,239.36
2001	PGE Vault 5106 Lid Modification	LS	\$	45,850.88	1	\$	45,850.88
2002	Concrete Water Quality Curb Removal	LS	\$	745.47	1	\$	745.47
2003	Bridge Wing Wall Fence	LS	\$	26,664.12	1	\$	26,664.12
	Total					\$	95,499.83

DocuSign Envelope ID: 6C079EBE-83A9-4D09-B722-07A9A6B5B0D8

Fund Estimate Amendment

1	Fotal \$	10,858,822.96	\$ 11,073,853.59	\$215,030.63
#9155-30 Ice Age Tonquin Trail	\$	327,458.00	\$ 327,458.00	\$0.00
#4215-30 Boones Ferry Road Street Maintenance	\$	152,000.00	\$ 152,000.00	\$0.00
#4196-39 5th Street / Kinsman Road Extension	\$	7,249,510.06	\$ 7,453,681.99	\$ 204,171.93
#2099-30 5th Street / Kinsman Road Sewer Line	\$	1,870,256.12	\$ 1,817,381.82	(\$52,874.30)
#1139-30 5th Street / Kinsman Road Water Line	\$	1,259,598.78	\$ 1,323,331.78	\$63,733.00
FUND NUMBER		PREVIOUS ESTIMATE	AMENDED ESTIMATE	CHANGE

Exhibit B – Change Order #02 Pay Item Detailed Description

Subgrade Stabilization Quantity Adjustment

As clearing and grubbing operations and excavation for roadway subgrade progress, the Contractor is encountering more unstable subgrade soil conditions than was originally anticipated in the construction bid documents. These unsuitable subgrade soils need to be stabilized in accordance with the project construction specifications prior to proceeding with the roadway construction. As a result, the estimated quantity for Pay Item 28 – 12-Inch Subgrade Stabilization is increased to account for the total anticipated amount of subgrade stabilization necessary to complete the project.

Rock Excavation Quantity Adjustment

As installation of the utility pipelines, construction of the roadway subgrade, and excavation of the bridge foundations progress, the Contractor is encountering less boulder and bedrock excavation than was originally anticipated in the construction bid documents. As a result, the estimated quantity for Pay Item 33 – Rock Excavation is decreased to account for the total anticipated amount of rock excavation necessary to complete the project.

24-Inch Storm Sewer Pipe

The Contractor identified an error in the calculation of 24" storm sewer pipe quantity included in the original construction bid documents. The actual quantity of 24" storm sewer pipe has been confirmed by the design engineer on the construction plans and by the construction inspector through field measurement resulting in a quantity that is greater than that included on the Bid Schedule of the project bid documents. As a result, the estimated quantity for Pay Item 44 – 24-Inch Storm Sewer Pipe, 10 FT Depth is increased to account for the total anticipated amount of 24" storm sewer pipe necessary to complete the project.

Portland General Electric Design Modifications

After Notice to Proceed, Portland General Electric (PGE) and the City of Wilsonville identified a number of design changes to the underground electrical system resulting in new work and adjustment of existing pay items, as follows:

<u>Adjust Scope of PGE Underground Utility Work</u> – Upon start of project construction, PGE required the City to make numerous changes to the underground electrical design that would significantly increase the amount of PGE utility infrastructure to be installed as part of the project at the City's expense. PGE claimed that the City never received approved PGE plans for the underground electrical work prior to construction bid and the changes were necessary to comply with current PGE requirements.

After negotiation between the City and PGE, it was determined the City is only responsible for undergrounding existing overhead electrical infrastructure, not expansion of PGE's facilities. Based on this determination, the scope of underground electrical work to be installed as part of the project at the City's expense was adjusted accordingly. The resulting PGE design changes are included on pages 1-3 of Exhibit C. The underground electrical design change results in reduced estimated quantities of 2", 4", and 6" PVC pipe (Pay Items 45, 46, and 47) and Old Castle Vaults (Pay Items 72, 73, and 74).

<u>Add Standard Curb to PGE Vault 221</u> – During construction of the underground electrical infrastructure, PGE requested standard curb be installed along the outside edge of electrical vaults located within parking areas. PGE Vault 221 is located along an unimproved portion of Boones Ferry Road, south of 5th Street within an existing gravel area adjacent to the paved roadway. PGE vault lids are not structurally rated for traffic loading. As a result, PGE has requested standard curb be installed along the south, west, and north edges of PGE Vault 221 to prevent vehicles from driving over or parking on top of the vault lid. The design change is included on page 4 of Exhibit C. This design change results in increased estimated quantity of Pay Item 142 – Non-Mountable Median - Asphalt Streets.

Pay Item 2001: PGE Vault 5106 Lid Modification

During construction of the underground electrical infrastructure, PGE changed the type of lid and access door required for 5106 electrical vaults located within the public sidewalk and adjacent to on-street parking. PGE requires vault access hatches open and lock at a 90 degree angle in instances where a standard access hatch could fall while opening and be obstructed by or cause damage to adjacent property.

Contractor provided timely notification to the City that the change in the type of 5106 vault lids result in added material costs as documented by Change Order Request #008 (p. 5-7 - Exhibit C) and the City has determined that the work is an acceptable reimbursable project expense.

The PGE Vault 5106 Lid Modification pay item shall include all additional cost for materials, equipment, and labor to provide and install the modified 5106 vault lids greater than the standard 5106 vault lids that were included as part of the original project construction documents. The cost for this work is considered in addition to Pay Item 72 – Old Castle 5106 Vault and does not result in reduction of existing pay item quantity. This pay item will not be measured in the field and will be paid on the lump sum basis at the Contract price.

<u>Modify Water Quality Facility for PGE Vault 68</u> – During construction of the underground electrical infrastructure, PGE requested that the water quality facility located south of PGE Vault 68 be replaced with a standard landscape strip to provide PGE required 10 feet worker safety clearance. The design engineer reviewed the request and confirmed the design change can be accommodated and is documented per Change Order Request #018 (p. 8-11 – Exhibit C). The design change results in a net decreased estimated quantity of Pay Item 148 – Concrete Water Quality Curb and increased estimated quantity of Pay item 141 – Non-Mountable Median - Concrete Street. It is assumed that the difference between backfill, excavation, soil, plantings and all other work not specifically identified in this Change Order No. 2 for the conversion of the water quality swale and the landscape planter strip is negligible for which no separate or additional measurement or payment will be made.

Pay Item 2002: Concrete Water Quality Curb Removal

Prior to modification of the water quality facility for PGE Vault 68 as described above, a 12-foot long section of water quality curb had already been installed to the south of the vault. To accommodate the

conversion of the water quality facility to a standard landscape strip, this section of water quality curb needs to be removed.

Contractor provided timely notification to the City that the removal of the water quality curb results in added costs as documented by Change Order Request #018 (p. 8-11 – Exhibit C) and the City has determined that the work is an acceptable reimbursable project expense.

The Concrete Water Quality Curb Removal pay item shall include all cost for materials, equipment, and labor to remove and dispose of the identified section of water quality curb. This pay item will not be measured in the field and will be paid on a lump sum basis at the Contract price.

Bridge Reinforcement & Foundation Concrete Quantity Adjustment

The Contractor identified an error in the calculation of reinforcement quantity for the Kinsman Road Bridge and the Tonquin Trail Boardwalk included in the original construction bid documents. In addition, both the reinforcement and foundation concrete quantities for the 5th Street Bridge were identified by the Contractor as being in error. The actual quantity of reinforcement and foundation concrete has been confirmed by the design engineer in review of the construction documents and shop drawing submittals provided by the Contractor, resulting in a quantity that is greater than that included on the Bid Schedule of the project bid documents. As a result, the estimated quantity for Pay Item 88 – Reinforcement (Kinsman Bridge), Pay Item 100 – Reinforcement (5th Bridge), Pay Item 102 – Foundation Concrete, Class 3300 (5th Bridge), and Pay Item 109 – Reinforcement (Boardwalk) is increased to account for the total anticipated amount of reinforcement and foundation concrete necessary to complete the project.

Due to the significant increase in the quantity of bridge reinforcement added to the project, the Contractor has received a reduced cost from the material supplier and has shared the cost savings with the City. As a result, the unit cost for Pay Item 88 – Reinforcement (Kinsman Bridge) and Pay Item 100 – Reinforcement (5th Bridge) is decreased to account for the shared material cost savings.

Railroad Utility Crossing Casing Design Modifications

During bore installation of the 6" diameter casing pipe for the natural gas pipeline crossing beneath the railroad tracks, the Contractor was unable to complete the work after a number of attempts due to the presence of boulders. The Contractor determined that the small size of the casing pipe does not provide enough room to access and remove the conflicting portions of boulders. The Contractor proposes an upsized 36" diameter casing pipe to provide the needed space to remove conflicting boulders and complete installation of the needed casing pipe. In addition, the Contractor mistakenly installed a larger, 36" casing for the City water pipeline, rather than the 18" casing called for in the construction documents. The utility casing pipe design changes for the railroad crossing are included on pages 23-24 of Exhibit C.

The City and Contractor negotiated to determine responsibility for the additional incurred costs resulting from the Contractor's attempts to install the 6" gas casing and installation of the larger utility casings. The City does receive some long term benefit to the larger casing installation and has some responsibility for sizing a casing large enough to effectively remove boulder conflicts. The City and

Contractor agree to share approximately half of the additional incurred costs as documented by Change Order Request #005 (p. 12-22 – Exhibit C). The City's share of costs are reflected by an increase in estimated quantity for Pay Item #57 – Installing 36 Inch Pipe Under Railroad, 7 FT Depth and a decrease in estimated quantity for Pay Item #55 – Installing 6 Inch Pipe Under Railroad , 7 FT Depth.

Water Quality Curb Design Modification

Contractor requested that the steel reinforcement as part of the water quality curb construction detail be removed to help speed and simplify construction. The design engineer reviewed the request and determined that the steel reinforcement was not necessary as the curb would not be subjected to heavy vehicular loads. The request is approved with the exception of water quality curb adjacent to driveway approach curb returns, where steel reinforcement is still required to withstand motor vehicle loads. A cost credit for the steel reinforcement removal as documented in Change Order Request #006 (p. 25 – Exhibit C) modifies the unit cost of Pay Item #148 – Concrete Water Quality Curb.

Bridge Fiber Reinforcement

During review of the concrete submittal for the 5th Street bridge deck and impact panels, the design engineer discovered that the construction specifications had mistakenly been modified prior to construction bid, removing the requirement for use of synthetic fiber reinforcement. The design engineer confirmed that synthetic fiber reinforcement is required for both the concrete used in the 5th Street and Kinsman Road bridge decks and impact panels.

As part of this Change Order No. 2, the 5th Street / Kinsman Road Extension Project Specific Special Provisions are hereby modified as follows:

02001.31(g) Concrete Constituents: Synthetic Fiber Reinforcing for Concrete – *Add the following paragraph:*

Use synthetic fiber reinforcing from the QPL and according to Section 02045 in all bridge deck and impact panels and silca fume overlay concrete.

02045.00 Scope – Add the following sentence:

This Section includes the requirements for synthetic fiber reinforcing used in high performance concrete (HPC) bridge decks and impact panels, silica fume concrete (SFC) overlays, and PCC.

02045.10 Synthetic Micro Fiber Reinforcing – Add the following sentence:

Furnish synthetic polyolefin micro fiber reinforcing for HPC bridge decks and impact panels from the QPL, where directed.

Pay Item 2000: Bridge Fiber Reinforcement

Contractor provided timely notification to the City that addition of fiber reinforcement to the bridge deck and impact panel concrete mix design results in added costs as documented by Change Order

Request #007 (p. 26-27 – Exhibit C) and the City has determined that the work is an acceptable reimbursable project expense.

The Bridge Fiber Reinforcement pay item shall include all cost for materials, equipment, and labor to add fiber reinforcement for bridge deck and impact panel concrete in accordance with the 5th Street / Kinsman Road Extension Project Specific Special Provisions as modified in this Change Order No. 2. This pay item will not be measured in the field and will be paid on a lump sum basis at the Contract price.

Tonquin Trail Boardwalk Footing Installation

Contractor requested guidance from the design engineer for installation of the diamond pier foundations through the stone embankment at bent 11 and 12 of the Tonquin Trail Boardwalk. The design engineer referenced the Diamond Pier installation manual that suggests encountered obstructions be physically removed and material more suitable for diamond pier pin driving be recompacted in place. The installation procedure requires the stone embankment at bents 11 and 12 be removed and replaced with compacted ¾"-0 crushed aggregate to allow for installation of the diamond pier foundations. As a result, the estimated quantity for Pay Item 24 – General Excavation and Pay Item 125 - 34"-0 Aggregate Base (Tonquin Trail) is increased as documented in Change Order Request #011 (p. 28 of Exhibit C) to account for the added work to install the diamond pier foundations at bents 11 and 12.

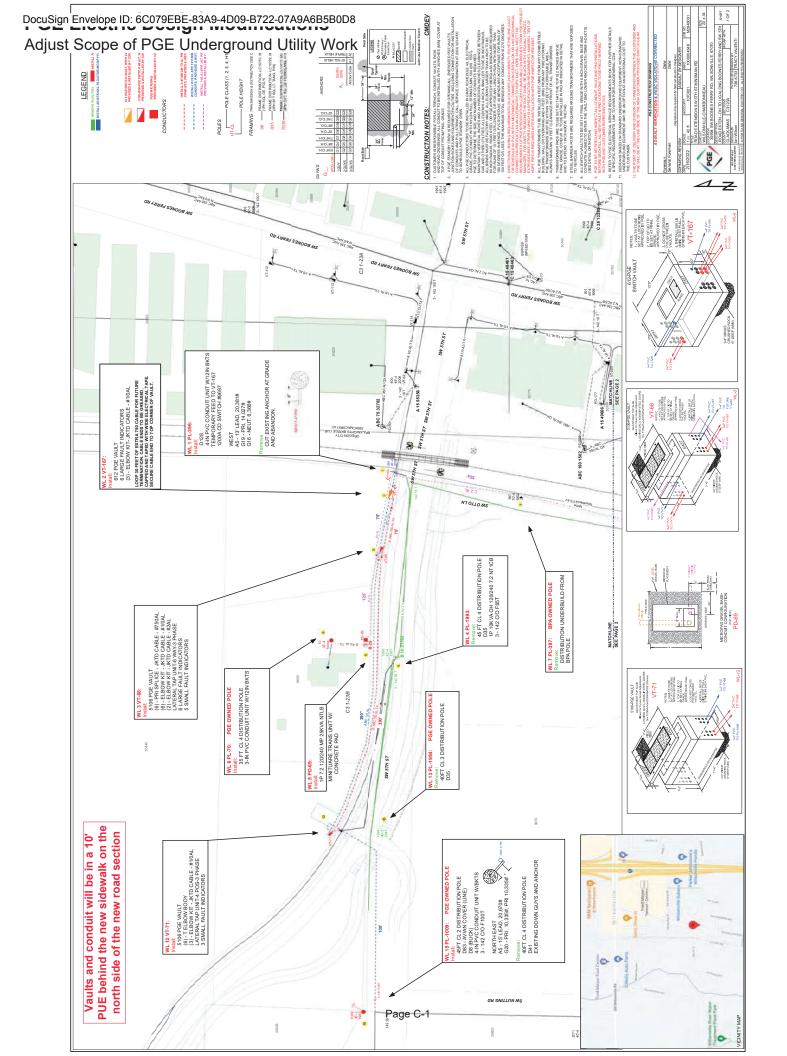
Bridge Wing Wall Safety Fencing

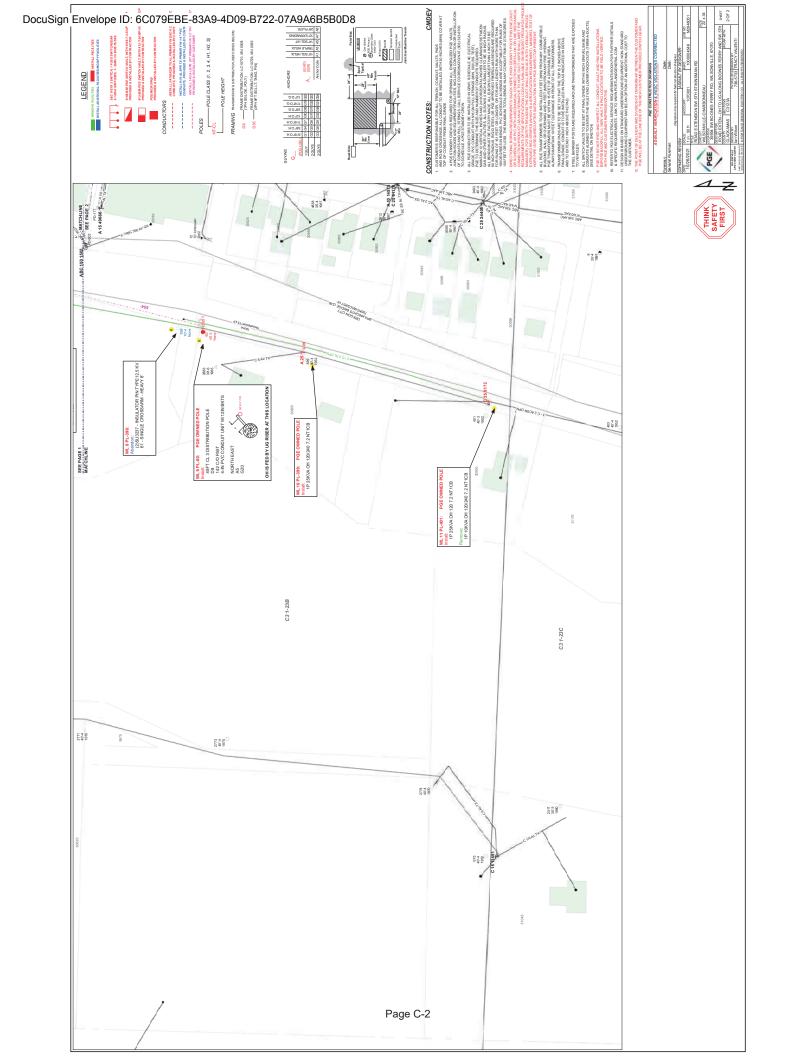
Pay Item 2003: Bridge Wing Wall Fence

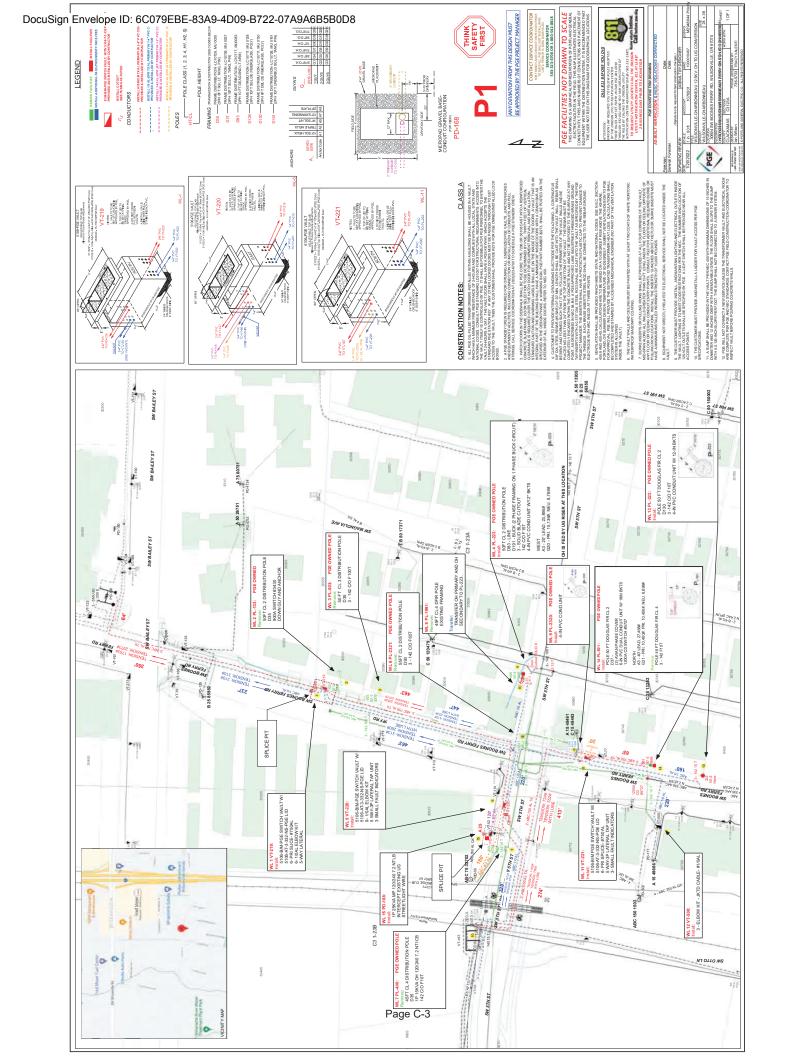
Contractor raised a safety concern with the design engineer regarding a potential fall hazard where the sidewalk is adjacent to the bridge wing wall. There is an elevation difference of up to 4 feet between the top of the bridge wing wall and the adjacent Coffee Lake Creek with no barrier provided between the sidewalk and bridge wing wall. The City and design engineer agreed with the Contractor's safety concern and proposes installation of a 4-foot high, black, vinyl coated, chain link fence for each wing wall on both the 5th Street Bridge and Kinsman Road Bridge as documented in RFI 080 (p. 29-32 of Exhibit C).

Contractor provided timely notification to the City that the added bridge wing wall fence results in added costs as documented by Change Order Request #021 (p. 33-35 – Exhibit C) and the City has determined that the work is an acceptable reimbursable project expense.

The Bridge Wing Wall Fence pay item shall include all costs for materials, equipment, and labor to construct the fencing as directed in RFI 080 (p. 29-32 of Exhibit C) and Section 01050 of the 2018 Oregon Standard Specifications for Construction. This pay item will not be measured in the field and will be paid on a lump sum basis at the Contract price.



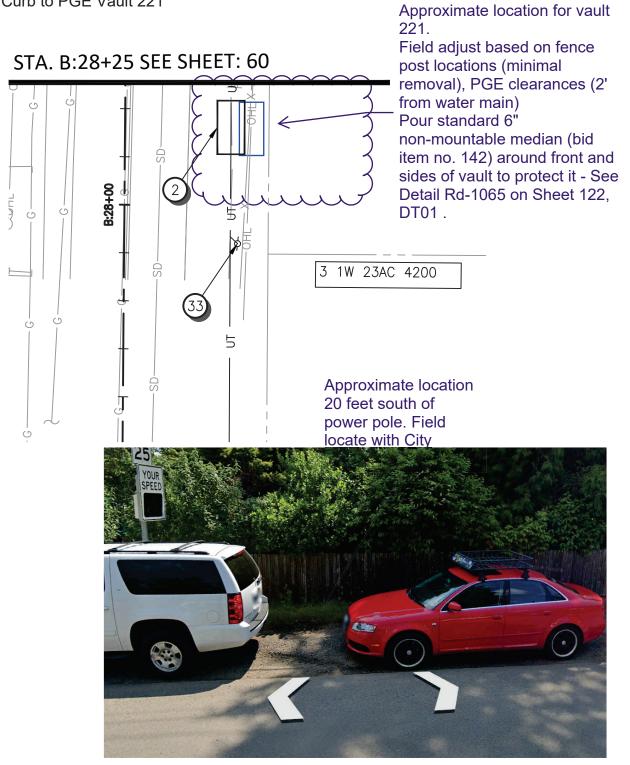




DocuSign Envelope ID: 6C079EBE-83A9-4D09-B722-07A9A6B5B0D8

PGE Electric Design Modifications

Add Standard Curb to PGE Vault 221



PGE Electric Design Modifications

Pay Item 2001: PGE Vault 5106 Lid Modification

A Moore Excavation Company

P.O. Box 789 - Fairview, OR 97024 5501 NE 223rd Ave - Fairview, OR 97024 Tel: (503) 674-0900 | Fax: (503) 674-0909 OR CCB#28397 | WA# MOOREI166BR

Change Order Proposal (#008)Project:5th Street/Kinsman Rd ExtensionDate:February 23, 2022

Description of Change(s)

BI-72 credit for 5106 vault based on updated PGE plan; cost difference for custom 5106 vault per PGE requirment

ltem	Description	Qty	Unit	Unit Price	Extension
BI-72	Credit 5106 Vault - Per PGE design modification	4.00	EA	\$ (11,000.00)) \$ (44,000.
BI-72	Cost Difference - Custom 5106 Vault w/ 90-Deg EJ Door	3.00	EA	\$ 15,283.63	\$ 45,850.
	TOTAL				\$ 1,850.
Γerms, Co	onditions, and Scope Limits/Clarification	S			
3I-72 credi	t is for material and labor				
3I-72 cost	difference is for material only, based on differen	ce between orig	inal pric	e and updated pr	icing for custom doc
Additiona	al Time Requested				
	•	N/A			



MEI Group

 Initial Group

 A Moore Excavation Company

 P.O. Box 789 - Fairview, OR 97024

 5501 NE 223rd Ave - Fairview, OR 97024

 Tel: (503) 674-0900 | Fax: (503) 674-0909

 OR CCB#28397 | WA# MOOREI166BR

 1/14/2022



COP BREAKDOWN INFO ONLY

ITEM DESCRIPTION: Cost difference to use custom 5106 vaults per PGE requirement

Equipment	Operator Group	Quantity	Unit	Uni	it Cost		Extension		
SELECT EQUIPMENT	0		HR	\$	-	\$	-		
SELECT EQUIPMENT	0		HR	\$	-	\$	-		
SELECT EQUIPMENT	0		HR	\$	-	\$	-		
SELECT EQUIPMENT	0		HR	\$	-	\$	-		
SELECT EQUIPMENT	0		HR	\$	-	\$	-		
SELECT EQUIPMENT	0		HR	\$	-	\$	-		
SELECT EQUIPMENT	0		HR	\$	-	\$	-		
SELECT EQUIPMENT	0		HR	\$	-	\$	-		
SELECT EQUIPMENT	0		HR	\$	-	\$	-		
SELECT EQUIPMENT	0		HR	\$	-	\$	-		
SUBTOTAL EQUIPMENT									

Labor Class Description	Quantity	Unit	Unit Cost	Extension
Base Labor Rates				
Project Superintendent		HR	\$ 126.67	\$ -
Project Manager		HR	\$ 126.67	\$ -
Project Engineer		HR	\$ 79.60	\$ -
Project Foreman		- HR	\$ 80.11	\$-
		- HR	\$-	\$-
		HR	\$-	\$ -
Equipment Operator Group 4		- HR	\$ 74.82	\$ -
Equipment Operator Group 5		HR	\$ 73.17	\$ -
		- HR	\$-	\$-
Laborer Group 1 (General Laborer; TCS)		- HR	\$ 60.88	\$-
Laborer Group 2 (Pipe Layer; Grade Checker)		- HR	\$ 62.45	\$ -
Laborer Group 3 (Flagger)		- HR	\$ 68.00	\$ -
Truck Driver Group 2 (Wtr Truck <5,000 Gallons)		- HR	\$ 49.28	\$ -
Truck Driver Group 3 (10 CY+ Capacity Trucks)		- HR	\$ 49.28	\$ -
Overtime Labor Rates				
Project Superintendent		HR	\$ 126.67	\$ -
Project Manager		HR	\$ 126.67	\$ -
Project Engineer		HR	\$ 79.60	\$ -
Project Foreman		HR	\$ 134.18	\$ -
		HR	\$ -	\$ -
		HR	\$ -	\$ -
Equipment Operator Group 4		- HR	\$ 112.23	\$ -
Equipment Operator Group 5		HR	\$ 109.76	\$ -
		HR	\$ -	\$ -
Laborer Group 1 (General Laborer; TCS)		- HR	\$ 91.32	\$ -
Laborer Group 2 (Pipe Layer; Grade Checker)		HR	\$ 93.68	\$ -
Laborer Group 3 (Flagger)		HR	\$ 97.31	\$ -
Truck Driver Group 2 (Wtr Truck <5,000 Gallons)		HR	\$ 73.92	\$ -
Truck Driver Group 3 (10 CY+ Capacity Trucks)		HR	\$ 73.92	\$ -
SUBTOTAL LABOR			•	Ś -

MATERIAL/OTHER	Quantity	Unit	Unit Cost		Extension
5106 PGE W/ 90-deg door (special order)	3.00	EA	\$ 13,062.92	8 \$	39,188.7
			\$-	\$	-
				_	
UBTOTAL MATERIAL/OTHER				\$	39,188.7
PECIAL SERVICES	Quantity	Unit	Unit Cost		Extension
			\$-	\$	-
			\$-	\$	
			\$-	\$	
			\$ -	\$	
			\$-	\$	-
SUBTOTAL SPECIAL SERVICES				\$	
UBCONTRACTOR	Quantity	Unit	Unit Cost		Extension
			\$ -	\$	-
			\$ -	\$	
			\$ -	\$	
			\$ -	\$	
			\$-	\$	
SUBTOTAL SUBCONTRACTOR				\$	

SUMMARY

	CATEGORY
COST MARKUP % MARKUP \$ SUBTOTAL	CATEGORY COST
ş . 17.00% Ş - Ş -	EQUIPMENT \$ -
\$ - 22.00% \$ - \$ -	LABOR \$ -
\$ 39,188.78 17.00% \$ 6,662.09 \$ 45,850.88	MATERIAL/OTHER \$ 39,188.78
\$ - 17.00% \$ - \$ -	SPECIAL SERVICES \$ -
\$ - 8.00% \$ - \$ -	SUBCONTRACTOR \$ -
\$ 39,188.78 \$ 6,662.09 \$ 45,850.88	TOTAL \$ 39,188.78
\$ 45,850.88 0.00% \$ -	Additional Bond Premium \$ 45,850.88
\$ 45,850.88 0.00% \$	Additional Bond Premium \$ 45,850.88

TOTAL AMOUNT

Operator Group 2	Operator Group 3	Operator Group 4	Operator Group 5	Operator Group 6	Truck Driver Group 2	Truck Driver Group 3
					-	-
-	-	-				
-	-	-	-	-	-	-
-	-	-	-	-	-	-
-	-	-	-	-	-	-
-	-	-	-	-	-	-
-	-	-	-	-	-	
-	-	-	-	-	-	
-	-	-	-	-	-	
-	-	-	-	-		
	-	-				

45,850.88

\$

Bid: Bid Date:

S010655508 01/14/2022

Job: PGE VAULTS **5TH ST & SW BOONESFERRY RD 5TH STREET TO KINSMAN RD EXTEN** WILSONVILLE, OR 97070

Line	Order Qty	U/M	Description	Unit Price	Ext Price	PN
		===	=======			=====
1		_	ORIGINALLY QUOTED PGE VAULTS:			
2	9	ea	5106-1 PGE W/5106-3-332P OFFSET TOP *Special - Subject to Restock Fee*	7,614.660	<mark>\$68,531.94</mark>	<mark>1016350</mark>
3	2	ea	OLDCASTLE PRECAST 612-3-PGE VAULT *Special - Subject to Restock Fee*	8,983.246	\$17,966.49	1292464
4	13	ea	UTILITY VAULT 233 PGE W/233-2436NS TOP *Special - Subject to Restock Fee*	1,564.398	\$20,337.17	1588172
5			Subtotal		\$106,835.60	
5			*****			
6			*			
6			UPDATED PGE QUOTE PER UPDATED			
6			PLANS:			
7	2	ea	5106-1 PGE W/5106-3-332P OFFSET TOP 5106-1 PGE Base - 0110085 5106-3 Top w/3'-	9,595.000	\$19,190.00	1016350
			6"x 9'-6" hole (centered) - 0110219 5106 Adj.Top Slab w/3-33 Fr.SA12 Centered-			
			NonSlip w/NonSlip Doors- 0110210 332 NonSlip Door-SA12 Style - 2150117 (x6)			
			Special - Subject to Restock Fee			
8	1	ea	OLDCASTLE PRECAST 612-3-PGE VAULT 612-3 PGE Base-16"- 0140015 612 PGE Middle	7,167.000	\$7,167.00	1292464
			- 0140032 612-3 PGE-T-2436-2066 w/Grounds w/20"x66" blockout with inserts -			
			0140248 2436 Diamond Plate Door - 2130030 *Special - Subject to Restock Fee*			
9	12	ea	UTILITY VAULT 233 PGE W/233-2436NS TOP 233 PGE Base - 0020402 233-2436 Top	1,455.000	\$17,460.00	1588172
			w/FrD.Plate-St.Steel Hinge Parts-PGE - 0020455 2436 Diamond Plate Door - 2130030			
	_		*Special - Subject to Restock Fee*			
10	3	ea	5106-1 PGE BASE, 5106-3 TOP W/ 42"X114" OFFSET BO (PGE CORE), 5106 ADJ TOP	20,677.588	<mark>\$62,032.76</mark>	<mark>1634414</mark>
			SLAB W/ CHT-36108AL-PGE (PGE CORE), EJ H36108PGE DOOR W/ (2) 42"X40" ALUM			
			SAFE RAIL PER EJ DRWG NO 361081906 PGE *Special - Subject to Restock Fee*			
11			Subtotal		\$105,849.76	
11			******			
				Bid Total	\$212,685.36	
			2(\$9,595.00 - \$7,614.66) = \$3,960.68			
			3(\$20,677.588-\$7,614.66) = \$39,188.784			
			Total Cost Difference: \$43,149.64			
			10tal 005t Dillerence. \$45,143.04			

DocuSign Envelope ID: 6C079EBE-83A9-4D09-B722-07A9A6B5B0D8

PGE Electric Design Modifications

Modify Water Quality Facility for PGE Vault 68 Pay Item 2002: Concrete Water Quality Curb Removal

> P.O. Box 789 - Fairview, OR 97024 5501 NE 223rd Ave - Fairview, OR 97024 Tel: (503) 674-0900 | Fax: (503) 674-0909 OR CCB#28397 | WA# MOOREI166BR

Change Order Proposal (#018)Project:5th Street/Kinsman Rd ExtensionDate:March 23, 2022

Description of Change(s)

A MODILE EXCAVATION COMPANY

REMOVE 12-FT SECTION OF CURB IN FRONT OF 612 PGE VAULT; POUR BACK STANDARD CURB; REQUIR	ED
PER PGE SPEC FOR ACESS TO VAULT (SHEET UT10)	

ltem	Description	Qty	Unit	Ur	nit Price	E	xtension
	3/23/2022	1.00	LS	\$	745.47	\$	745.47
	Pay Item 148 - Water Quality Curb	10.00	LF	\$	75.00	\$	750.00
	Pay Item 148 - Water Quality Curb	(24.00)	LF	\$	75.00	\$	(1,800.00)
	Pay Item 141 – Non-Mountable Median	24.00	LF	\$	42.00	\$	1,008.00
	TOTAL					\$	703.47
Tormo C						Ψ	
Terms, C	onditions, and Scope Limits/Clarifications	5				¥	
Terms, C		\$				•	
Terms, C		3				•	
		\$				•	

MEI Group

A Moore Excavation Company P.O. Box 789 - Fairview, OR 97024 5501 NE 223rd Ave - Fairview, OR 97024 Tel: (503) 674-0900 | Fax: (503) 674-0909 OR CCB#28397 | WA# MOOREI166BR 3/23/2022



COP BREAKDOWN INFO ONLY

ITEM DESCRIPTION: Removed 12 LF of WQ Curb and installed new curb to meet PGE spec

Equipment	Operator Group	Quantity	Unit	ι	Jnit Cost	Extension
Exc Case CX145C SR	84	1.5	HR	\$	75.73	\$ 113.60
Tool/Crew Utility Truck (plus equip)	0	1	HR	\$	17.04	\$ 17.04
Super Solo 15 - 18 CY	53	1.5	HR	\$	135.00	\$ 202.50
SELECT EQUIPMENT	0		HR	\$	-	\$ -
SELECT EQUIPMENT	0		HR	\$	-	\$ -
SELECT EQUIPMENT	0		HR	\$	-	\$ -
SELECT EQUIPMENT	0		HR	\$	-	\$ -
SELECT EQUIPMENT	0		HR	\$	-	\$ -
SELECT EQUIPMENT	0		HR	\$	-	\$ -
SELECT EQUIPMENT	0		HR	\$	-	\$ -
SUBTOTAL EQUIPMENT						\$ 333.13

Labor Class Description	Quantity	Unit	Unit Cost	Extension
Base Labor Rates				
Project Superintendent	-	HR	\$ 126.67	\$ -
Project Manager		HR	\$ 126.67	\$ -
Project Engineer		HR	\$ 79.60	\$ -
Project Foreman	0.50	HR	\$ 80.11	\$ 40.06
Equipment Operator Group 4	1.50	HR	\$ 74.82	\$ 112.23
Equipment Operator Group 5		HR	\$ 73.17	\$ -
Laborer Group 1 (General Laborer; TCS)	1.50	HR	\$ 60.88	\$ 91.32
Laborer Group 2 (Pipe Layer; Grade Checker)	-	HR	\$ 62.45	\$ -
Laborer Group 3 (Flagger)	-	HR	\$ 68.00	\$ -
Truck Driver Group 2 (Wtr Truck <5,000 Gallons)	-	HR	\$ 49.28	\$ -
Truck Driver Group 3 (10 CY+ Capacity Trucks)	-	HR	\$ 49.28	\$ -
Overtime Labor Rates		-		
Project Superintendent	-	HR	\$ 126.67	\$ -
Project Manager		HR	\$ 126.67	\$ -
Project Engineer		HR	\$ 79.60	\$ -
Project Foreman	-	HR	\$ 134.18	\$ -
Equipment Operator Group 4	-	HR	\$ 112.23	\$ -
Equipment Operator Group 5		HR	\$ 109.76	\$ -
Laborer Group 1 (General Laborer; TCS)	-	HR	\$ 91.32	\$ -
Laborer Group 2 (Pipe Layer; Grade Checker)		HR	\$ 93.68	\$ -
Laborer Group 3 (Flagger)		HR	\$ 97.31	\$ -
Truck Driver Group 2 (Wtr Truck <5,000 Gallons)		HR	\$ 73.92	\$ -
Truck Driver Group 3 (10 CY+ Capacity Trucks)		HR	\$ 73.92	\$ -
SUBTOTAL LABOR				\$ 243.61

MATERIAL/OTHER	Quantity	Unit	Unit Cost	Extension
Dump Fee	5.00	CY	\$ 10.00	\$ 50.00
	•			
SUBTOTAL MATERIAL/OTHER				\$ 50.00

SPECIAL SERVICES	Quantity	Unit	Un	it Cost	Ext	tension
			\$	-	\$	-
			\$	-	\$	-
			\$	-	\$	-
			\$	-	\$	-
			\$	-	\$	-
SUBTOTAL SPECIAL SERVICES					Ś	-

SUBCONTRACTOR	Quantity	Unit	Unit Cost	Extension
			\$-	\$-
			\$-	\$-
			\$-	\$-
SUBTOTAL SUBCONTRACTOR			•	\$-

SUMMARY

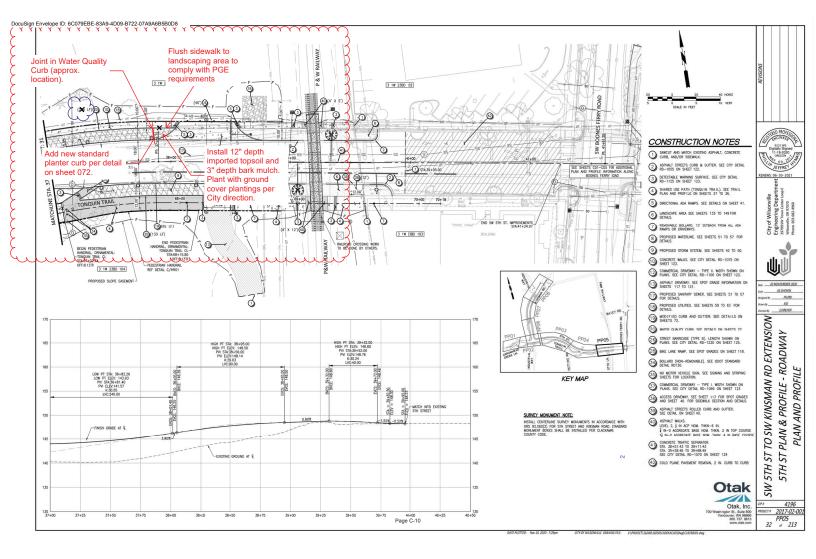
CATEGORY	COST		MARKUP %	MAR	KUP \$	SUBTOTAL	
EQUIPMENT	\$	333.13	17.00%	\$	56.63	\$	389.77
LABOR	\$	243.61	22.00%	\$	53.59	\$	297.20
MATERIAL/OTHER	\$	50.00	17.00%	\$	8.50	\$	58.50
SPECIAL SERVICES	\$	-	17.00%	\$	-	\$	-
SUBCONTRACTOR	\$	-	8.00%	\$	-	\$	-
TOTAL	Ś	626.74		Ś	118.73	Ś	745.47

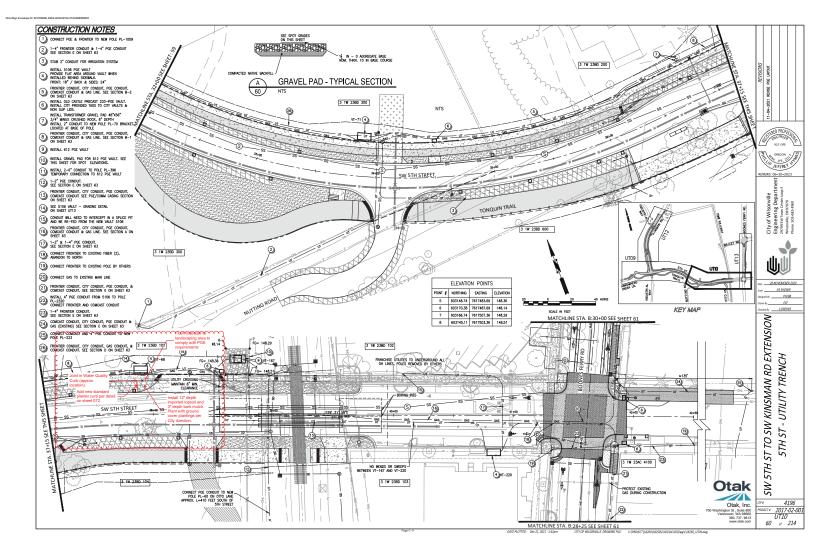
Additional Bond Premium

1.50%

TOTAL AMOUNT

\$ 745.47





Railroad Utility Crossing Casing Design Modifications MEI Group

A Moore Excavation Company

P.O. Box 789 - Fairview, OR 97024 5501 NE 223rd Ave - Fairview, OR 97024 Tel: (503) 674-0900 | Fax: (503) 674-0909 OR CCB#28397 | WA# MOOREI166BR



	Description	Qty	Unit	Unit Price		Extension
Jescripti	on of Change(s)					
Boulders w	ere encountered while installing the 6" gas casing	at the design	depth of	7' : This was not	called	d out in the
	otech report and is a differing site condition; this C					
psize the	casing to alleviate the boulder issue.					
Pricing						
Reject	Standby time	1.00	LS	<u>\$ 17,118.04</u>	\$	17,118.04
Reject	Additional Work Upsize 6" Gas Casing to 36"	1.00	LS	\$ <u>17,824.20</u>	\$	17,824.2
Approve	CREDIT BI 55 6" Casing 7 FT Depth	1.00	LS	\$ (40,000.00)		(40,000.00
Approve	BI 57 36" Casing 7 FT Depth	1.00	LS	\$ 80,000.00	\$	80,000.00
Reject	Bore Sub Additional DeMob and Mob	1.00	LS	<u>\$ 12,800.00</u>	\$	12,800.00
Approve	City Share Gas Casing Relocation Work					\$20,000.00
					\$	60,000,00
	TOTAL				Þ	60,000.00
	onditions, and Scope Limits/Clarifications					
	contract days will be requested starting from the be	eginnning of th	ne delay	on 10/18/2021 to	the e	nd of
Additional	/hen pricing is approved					
Additional						
Additional o	hen pricing is approved					
Additional o						

Note: The City does not agree that the obstructions encountered constitute a differing site condition, but agrees to pay a portion of added work to install a larger casing for the gas line.

MEI Group

A Moore Excavation Company P.O. Box 789 - Fairview, OR 97024 5501 NE 223rd Ave - Fairview, OR 97024 Tel: (503) 674-0900 | Fax: (503) 674-0909 OR CCB#28397 | WA# MOOREI166BR 10/21/2021



COP BREAKDOWN INFO ONLY

ITEM DESCRIPTION: On October 18th significant obstructions were encountered while installing the 6" preventing successful installation of the line. This resulted in stoppage of work until the City can advise on appropriate action. Breakdown of costs provided on attached sheet ______

Equipment	Operator Group	Quantity	Unit	Unit Cost	Extension
SELECT EQUIPMENT	0		HR	\$-	\$ -
SELECT EQUIPMENT	0		HR	\$-	\$ -
SELECT EQUIPMENT	0		HR	\$-	\$ -
SELECT EQUIPMENT	0		HR	\$-	\$ -
SELECT EQUIPMENT	0		HR	\$-	\$ -
SELECT EQUIPMENT	0		HR	\$-	\$ -
SELECT EQUIPMENT	0		HR	\$-	\$ -
SELECT EQUIPMENT	0		HR	\$-	\$ -
SELECT EQUIPMENT	0		HR	\$ -	\$ -
SELECT EQUIPMENT	0		HR	\$ -	\$ -
SUBTOTAL EQUIPMENT			•		\$ -

Labor Class Description	Quantity	Unit	Unit Cost	Extension
Base Labor Rates				
Project Superintendent		HR	\$ 126.67	\$-
Project Manager		HR	\$ 126.67	\$-
Project Engineer		HR	\$ 79.60	\$-
Project Foreman		HR	\$ 80.11	\$-
	-	HR	\$ -	\$-
	-	HR	\$ -	\$-
Equipment Operator Group 4	-	HR	\$ 74.82	\$-
Equipment Operator Group 5	-	HR	\$ 73.17	\$-
	-	HR	\$ -	\$-
Laborer Group 1 (General Laborer; TCS)	-	HR	\$ 60.88	\$-
Laborer Group 2 (Pipe Layer; Grade Checker)	-	HR	\$ 62.45	\$-
Laborer Group 3 (Flagger)	-	HR	\$ 68.00	\$-
Truck Driver Group 2 (Wtr Truck <5,000 Gallons)	-	HR	\$ 49.28	\$-
Truck Driver Group 3 (10 CY+ Capacity Trucks)	-	HR	\$ 49.28	\$-
Overtime Labor Rates				
Project Superintendent		HR	\$ 126.67	\$-
Project Manager		HR	\$ 126.67	\$-
Project Engineer		HR	\$ 79.60	\$-
Project Foreman		HR	\$ 134.18	\$-
		HR	\$ -	\$-
		HR	\$ -	\$-
Equipment Operator Group 4		HR	\$ 112.23	\$-
Equipment Operator Group 5		HR	\$ 109.76	\$-
		HR	\$-	\$-
Laborer Group 1 (General Laborer; TCS)		HR	\$ 91.32	\$-
Laborer Group 2 (Pipe Layer; Grade Checker)		HR	\$ 93.68	\$ -
Laborer Group 3 (Flagger)		HR	\$ 97.31	\$-
Truck Driver Group 2 (Wtr Truck <5,000 Gallons)		HR	\$ 73.92	\$-
Truck Driver Group 3 (10 CY+ Capacity Trucks)		HR	\$ 73.92	\$-
SUBTOTAL LABOR				\$-

MATERIAL/OTHER	Quantity	Unit		Unit Cost	Extension
Shoring	2.00	WK	\$	2,224.60	\$ 4,449.20
Steel Sheets	22.00	DY	\$	25.00	\$ 550.00
			Т		
		-			
SUBTOTAL MATERIAL/OTHER					\$ 4,999.20

SPECIAL SERVICES	Quantity	Unit	Un	nit Cost	Extension
			\$	-	\$ -
			\$	-	\$ -
			\$	-	\$ -
			\$	-	\$ -
			\$	-	\$ -
SUBTOTAL SPECIAL SERVICES					\$ -

SUBCONTRACTOR	Quantity	Unit	Unit Cost	Extension
Tunneling Compnay		1 LS	\$ 10,200.00	\$ 10,200.00
			\$ -	\$ -
SUBTOTAL SUBCONTRACTOR	•			\$ 10,200.00

SUMMARY

CATEGORY	COST	MARKUP %	MAR	RKUP \$	SUB	TOTAL
EQUIPMENT	\$	- 17.00%	\$	-	\$	-
LABOR	\$	- 22.00%	\$	-	\$	-
MATERIAL/OTHER	\$ 4,999	.20 17.00%	\$	849.86	\$	5,849.06
SPECIAL SERVICES	\$	- 17.00%	\$	-	\$	-
SUBCONTRACTOR	\$ 10,200	0.00 8.00%	\$	816.00	\$	11,016.00
TOTAL	\$ 15,199	0.20	\$	1,665.86	\$	16,865.06
Additional Bond Premium	\$ 16,865	.06 1.50%			\$	252.98

Additional Bond Premium

\$ 17,118.04

MEI Group

A Moore Excavation Company P.O. Box 789 - Fairview, OR 97024 5501 NE 223rd Ave - Fairview, OR 97024 Tel: (503) 674-0900 | Fax: (503) 674-0909 OR CCB#28397 | WA# MOOREI166BR 11/8/2021



COP BREAKDOWN INFO ONLY

ITEM DESCRIPTION: Remove shoring and backfill bore pit; re-dig pit and replace shoring;

Equipment	Operator Group	Quantity	Unit	Unit Cost	Extension
Tool/Crew Utility Truck (plus equip)	0	25	HR	\$ 17.04	\$ 425.99
Exc Case 470	83	25	HR	\$ 181.24	\$ 4,531.02
Loader Volvo L70G	84	25	HR	\$ 58.05	\$ 1,451.26
SELECT EQUIPMENT	0		HR	\$ -	\$ -
SELECT EQUIPMENT	0		HR	\$ 28.12	\$ -
SELECT EQUIPMENT	0		HR	\$ -	\$ -
SELECT EQUIPMENT	0		HR	\$ -	\$ -
SELECT EQUIPMENT	0		HR	\$ -	\$ -
SELECT EQUIPMENT	0		HR	\$ -	\$ -
SELECT EQUIPMENT	0		HR	\$ -	\$ -
SUBTOTAL EQUIPMENT	\$ 6,408.27				

Labor Class Description	Quantity	Unit	Unit Cost	Extension
Base Labor Rates				
Project Superintendent		HR	\$ 126.67	\$ -
Project Manager		HR	\$ 126.67	\$ -
Project Engineer		HR	\$ 79.60	\$ -
Project Foreman	-	HR	\$ 80.11	\$ -
	-	HR	\$ -	\$ -
		HR	\$ -	\$ -
Equipment Operator Group 4	42.00	HR	\$ 74.82	\$ 3,142.44
Equipment Operator Group 5		HR	\$ 73.17	\$ -
	-	HR	\$ -	\$ -
Laborer Group 1 (General Laborer; TCS)	42.00	HR	\$ 60.88	\$ 2,556.96
Laborer Group 2 (Pipe Layer; Grade Checker)	-	HR	\$ 62.45	\$ -
Laborer Group 3 (Flagger)	-	HR	\$ 68.00	\$ -
Truck Driver Group 2 (Wtr Truck <5,000 Gallons)	-	HR	\$ 49.28	\$ -
Truck Driver Group 3 (10 CY+ Capacity Trucks)	-	HR	\$ 49.28	\$ -
Overtime Labor Rates				
Project Superintendent		HR	\$ 126.67	\$ -
Project Manager		HR	\$ 126.67	\$ -
Project Engineer		HR	\$ 79.60	\$ -
Project Foreman		HR	\$ 134.18	\$ -
		HR	\$ -	\$ -
		HR	\$ -	\$ -
Equipment Operator Group 4	8.00	HR	\$ 112.23	\$ 897.84
Equipment Operator Group 5		HR	\$ 109.76	\$ -
		HR	\$ -	\$ -
Laborer Group 1 (General Laborer; TCS)	8.00	HR	\$ 91.32	\$ 730.56
Laborer Group 2 (Pipe Layer; Grade Checker)		HR	\$ 93.68	\$ -
Laborer Group 3 (Flagger)		HR	\$ 97.31	\$ -
Truck Driver Group 2 (Wtr Truck <5,000 Gallons)		HR	\$ 73.92	\$ -
Truck Driver Group 3 (10 CY+ Capacity Trucks)		HR	\$ 73.92	\$ -
SUBTOTAL LABOR				\$ 7,327.80

MATERIAL/OTHER	Quantity	Unit	Unit Cost		Extension
Shoring	1.00	WK	\$ 2,224.60	\$	2,224.60
1"-0 Recycle Backfill	80.00	TN	\$ 12.00	\$	960.00
		-		-	
SUBTOTAL MATERIAL/OTHER				\$	960.00

SPECIAL SERVICES	Quantity	Unit	Unit	Cost	Extension
			\$	-	\$ -
			\$	-	\$ -
			\$	-	\$ -
			\$	-	\$ -
			\$	-	\$ -
SUBTOTAL SPECIAL SERVICES					\$ -

SUBCONTRACTOR	Quantity	Unit	Un	it Cost	Extension
			\$	-	\$ -
			\$	-	\$ -
			\$	-	\$ -
			\$	-	\$ -
			\$	-	\$ -
SUBTOTAL SUBCONTRACTOR					\$ -

SUMMARY

CATEGORY	co	ST	MARKUP %	MAR	MARKUP \$		OTAL
EQUIPMENT	\$	6,408.27	17.00%	\$	1,089.41	\$	7,497.67
LABOR	\$	7,327.80	22.00%	\$	1,612.12	\$	8,939.92
MATERIAL/OTHER	\$	960.00	17.00%	\$	163.20	\$	1,123.20
SPECIAL SERVICES	\$	-	17.00%	\$	-	\$	-
SUBCONTRACTOR	\$	-	8.00%	\$	-	\$	-
TOTAL	\$	14,696.07		\$	2,864.72	\$	17,560.79
Additional Bond Premium	\$	17,560.79	1.50%			\$	263.41

TOTAL AMOUNT

\$ 17,824.20



REQUEST FOR CHANGE ORDER

Project Deta	iils									
From	The Tunneling Company USA, LLC	Job No.	TUS	-Q21102	RCO No.	001	Rev	0		
RCO Title	Wilsonville October Star	Wilsonville October Stand-By Charges				October 21, 20	21	1		
Owner	Moore Excavation Inc.	Attention	Paul Gold	en and Chris Phi	lipson					
Description Of Requested Change Details©										
Required by: October 31, 2021										
Change Description										
September 3 6 th to be cor	s of accumulated standby 30th. October 1 st was to be mpleted before the second three working days for ins	e the one-day d installation	y peri could	iod to dig the 1 begin. In disc	new pit, ho cussions ove	wever the pit ha er email it was no	d taken until Oo oted that we co	ctober ould		
Second instance was October 11 th where there was stoppage of work due to proximity to a utility line which needed to be pot-holed to make sure the casing did not damage/contact the critical infrastructure.										
Third instance due to significant obstructions in 6" casing on October 18 th preventing successful installation of the line resulting in stoppage of work until the City can advise on appropriate action. This is anticipated to be a pass-through charge to the City due to ground conditions.										
Change Cost	ts:									
Standby cha	rges in accordance with S	PO Scope of	work	specific clarifi	ications #12	2.				
October 6 th -	- Remaining time to dig ar	nd grade entr	y pit	by MEI – 5 ho	urs x \$850	oer hr = \$4,250				
October 11 th	ⁿ – Standby time required	as MEI plot h	ole u	tility lines to r	nake sure c	asing doesn't co	ntact lines. – 2.	5 hours		
X \$850 per h	nr = \$2,125									
October 18 th	[•] – Waiting on direction fo	r upsizing cas	sing d	lue to large ob	structions -	– 4 hours x \$850	= 3,400			
October 19 th	October 19 th – Waiting on direction from city for upsizing casing – 8 hours x \$850 = 6,800									
					\$10	,200				
-Total Stand	by time from October 4th (:o 19th 19.5 h	ours	x \$850 = \$16,	575					
Extent of co	sts-to-date pending and TI	3D. Please se	e atta	ached for sche	edule and su	upporting docum	entation.			
See attached appendix for individual calculations.										



Note: All costs are estimated

REQUEST FOR CHANGE ORDER

10% surcharge will be added to third party charges at time of invoice									
All applicable	e taxes w	vill be added at time of in	voice						
				Impact Details					
Reason for Change : Delays due to circumstances beyond subcontractor's control.									
			Add	litional Information					
Click here to enter text.									
Reference Or Attachments									
Attach Refer Document No Rev Description									
		RCO-001 r0 TUSQ251102 Wilsonville		Schedule of Standby charges by date.					
		TUS 821102 Site docs Oct 1 to Oct 19 2021		Signed off site docs indicating client standby with descriptions.					
				Response					
Client Use:	Click here	e to enter text.							
			A	pproval Details©					
Submitted by	y (Orig	;inator)		Client Use:					
Print Name:	Dan	e Bergman		Change Authorized:	Yes				
Print Title:	Gei	neral Manager		Print Name:	Click here to enter text.				
Date:	Oct	cober-22-2021		Print Title:	Click here to enter text.				
Signature:	1	A		Date:	Click here to enter a date.				
6				Signature:					
				X					

Item	Description	Billable Quantity	Rate		Estimated Total
-1	October 6, 2021 Standby hours	5	\$	850.00	\$ 4,250.00
-2	October 11, 2021 Standby hours	2.5	Ş	850.00	\$ 2,125.00
3	October 18, 2021 Standby hours	4	\$	850.00	\$ 3,400.00
4	October 19, 2021 Standby hours	8	\$	850.00	\$ 6,800.00
5					\$ -
6					\$ -
7					\$ -
8					\$ -
9					\$ -
10					\$ -
11					\$ -
12					\$-
13					\$ -
14					\$ -
15					\$-
16					\$-
17					\$ -
18					\$-
19					\$-
					\$-
					\$ -
					\$ -
	TOTAL	19.5			\$ 16,575.00

DocuSign Envelope ID: 6C079EBE-83A9-4D09-B722-07A9A6B5B0D8



Week Month R Ra te ate Date Ou Contrac P.O. No Equip nt No. Day Rat Next Bi Est. Re Insur. Value Ordered By Job Num be Job Name Job Location Equipment Description Status QTY е turn SW BOONES FERRY RD & SW 5TH ST WILSONVIL SW BOONES FERRY RD & SW 5TH ST WILSONVIL SW BOONES FERRY RD & 5TH ST & KIN STEEL-10'x12' TRENCH BOX Active CAMERON 09/13/2 8992042 4627-35 286.20 1605.60 09/27/ 200906 677.70 11/08/2 1.00 12279.9 SMAN EXT 5TH ST & KIN SMAN EXT 5TH ST & KIN 4R 4" DW 4R 4627-35 4R 4627-35 4R 4627-35 4R 4627-35 4R 09/13/2 8992042 4 DW STEEL-8'x12' TRENCH B OX 4" DW STEEL-CORNER 234.00 553.50 09/27/2 102664 CAMERON 200922 Active 1312.20 1.00 CAMERON 09/13/2 9021506 34.20 79.20 11/08/2 09/27/2 4.00 8992042 175.50 Active 0 SMAN EXT 5TH ST & KIN SMAN EXT 5TH ST & KIN SW 5TH ST WILSONVIL SW BOONES FERRY RD & SW 5TH ST WILSONVIL SW BOONES FERRY RD & CONNECTO R 7" STEEL-ARCH-5' HC 09/13/2 8992042 200854 Active 114.30 278.10 645.30 11/08/2 09/27/2 1.00 0 CAMERON STEEL-ARCH-5' HC 09/27/2 1.00 0 CAMERON 09/13/2 8992042 200856 Active 114.30 278.10 645.30 11/08/2 SMAN EXT 5TH ST & KIN SMAN EXT 5TH ST & KIN SW 5TH ST WILSONVIL SW BOONES FERRY RD & SW 5TH ST WILSONVIL SW BOONES FERRY RD & 4R 4R 4627-35 4R 4627-35 09/13/2 8992042 9022730 STEEL-STACKING PINS (Active 0 11/08/2 09/27/2 2.00 0 CAMERON SET OF 4) STEEL-ARCH-SPREADER B 09/13/2 8992042 9032393 Active 25.20 60.30 145.80 11/08/2 09/27/2 2.00 0 CAMERON SMAN EXT SW 5TH ST WILSONVIL 4R AR-6'-7'

\$2,224.60/Wk Total

Equipment on Rent - Page 1 Page C-18

From:	Paul Golden
To:	Weigel, Zach
Subject:	RE: 5th to Kinsman Outstanding Items
Date:	Thursday, March 3, 2022 1:44:55 PM
Attachments:	image017.png
	image018.png
	image019.png
	image020.png
	image021.png
	image022.png
	image023.png
	image024.png
	image001.png
	image002.png
	image003.png
	image004.png

[This email originated outside of the City of Wilsonville]

Zach,

I agree with this proposal.

I just hope that my subcontractor's math is correct.

Thank you,

Paul Golden Senior Project Manager Email: <u>paul.golden@themeigroup.com</u> Cell: 503-849-5804 | Ph: 503-674-0900 PO Box 789, Fairview, OR 97024 www.themeigroup.com



From: Weigel, Zach [mailto:weigel@ci.wilsonville.or.us]
Sent: Wednesday, March 2, 2022 3:50 PM
To: Paul Golden <Paul.Golden@themeigroup.com>
Subject: RE: 5th to Kinsman Outstanding Items

Paul,

The last total from Legacy on Bid Item 100 was 115,200 lbs of reinforcement. See attached email. If we go with this new total quantity of reinforcement of 188,200 at a credit of \$0.24 per pound, that totals a credit of \$45,168, which is roughly the same credit as what you came up with.

Do you agree with this? Give me a call if you want to discuss.

Thanks,

Zachary J. Weigel, PE City Engineer City of Wilsonville

503.570.1565 weigel@ci.wilsonville.or.us www.ci.wilsonville.or.us Facebook.com/CityofWilsonville



29799 SW Town Center Loop East, Wilsonville, OR 97070

Disclosure Notice: Messages to and from this e-mail address may be subject to the Oregon Public Records Law.

From: Paul Golden <Paul.Golden@themeigroup.com>
Sent: Wednesday, March 2, 2022 3:30 PM
To: Weigel, Zach <weigel@ci.wilsonville.or.us>
Subject: RE: 5th to Kinsman Outstanding Items

[This email originated outside of the City of Wilsonville]

Zach,

Please see the revised proposal below:

You can also let the City Council know that you received a \$29,575 savings for the Embankment in Place (Material Onsite by Others) bid item and currently tracking a \$190,000 savings on Rock Excavation bid item.

Thank you,

PO Box 789, Fairview, OR 97024 www.themeigroup.com



From: Paul Golden
Sent: Monday, February 14, 2022 1:20 PM
To: Weigel, Zach <<u>weigel@ci.wilsonville.or.us</u>>
Subject: 5th to Kinsman Outstanding Items

Zach,

As we discussed last week I would like to propose a credit for the over-run quantity of the bridge concrete reinforcing of \$0.25 per pound. That is an approximate credit of \$36,000.

Please see revised reinforcing credit tabulation:

	Bid Item Total	Rev. Bid Item Total	Over Run
Bid Item			
100	32559	128000	95441
Bid Item 88	23304	73000	49696
	Totals	201000	145137
		Revised Proposed Credit	Previous Proposed Credit
		Rev. Bid Item Totals x \$0.22	Over Run Only Diff x \$0.25
		\$44,220.00	\$36,284.25

I would like to resolve a couple of other outstanding items that we have been discussing as a condition of the above proposed credit.

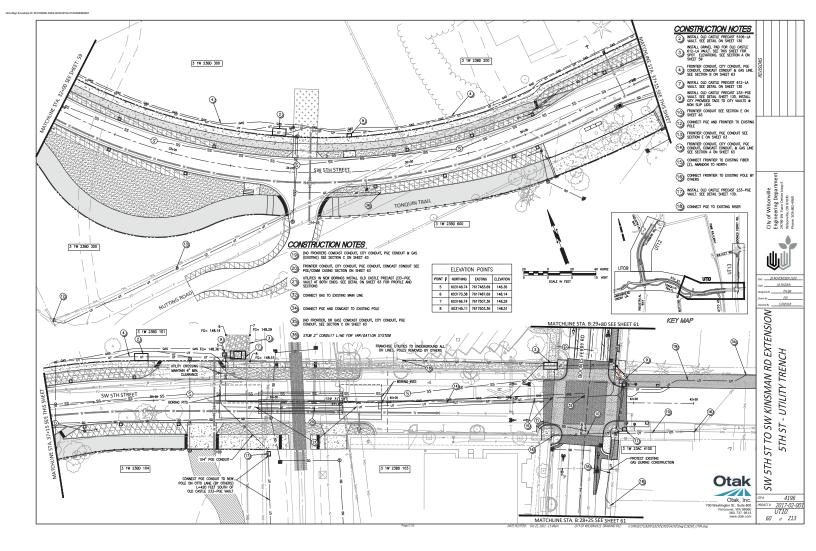
- RR Crossing unforeseen change request. The City will accept the last settlement offer of paying the difference between the 6" casing and the 36" casing for the Gas casing (\$40,000) as well as paying 0.5 of the 6" bid item for all other extra work claimed (\$20,000).
- 2. Water Quality Curb reinforcing credit. The City will accept the last credit amount of \$7,000.00.

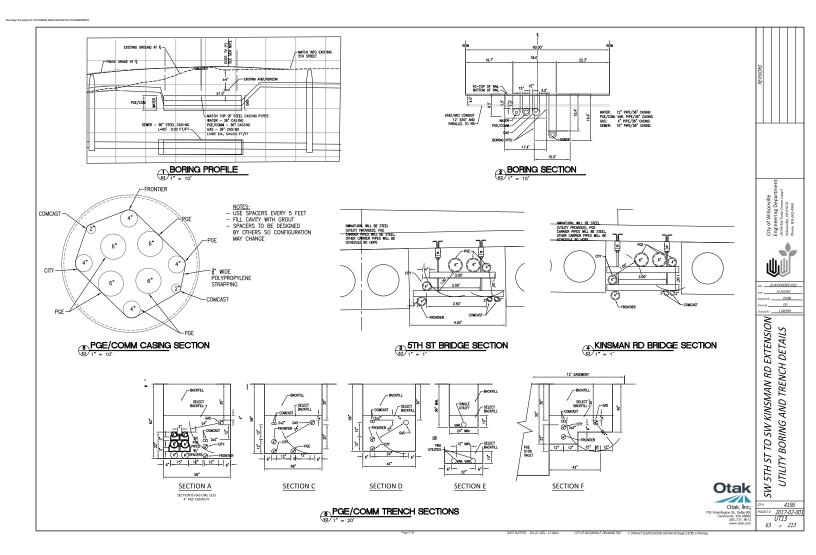
I think that this solves a few items that both of us would like to put behind us. Please let me know if this works for you. We will be installing the curb in the next couple of weeks and hopefully we can get this done before we start.

Thank you,









Water Quality Curb Design Modification

MEI Group

A Moore Excavation Company

P.O. Box 789 - Fairview, OR 97024 5501 NE 223rd Ave - Fairview, OR 97024 Tel: (503) 674-0900 | Fax: (503) 674-0909 OR CCB#28397 | WA# MOOREI166BR

Change Order Proposal (#006) Project: 5th Street/Kinsman Rd

Project: 5th Street/Kinsman Rd Extension Date: December 1, 2021

Description of Change(s)

Remove #4 steel reinforcing from Water Quality Curb.

ltem	Description	Qty	Unit	Unit Price	Extension
	Water Quality Curb Reinforcing	1.00	LS	\$ (7,000.00)	\$ (7,000.0
					(7 000 /
erms, Condit	TOTAL ions, and Scope Limits/Clarifications				\$ (7,000.
rms, Condit					\$ (7,000.
erms, Condit					\$ (7,000.0



Bridge Fiber Reinforcement

MEI Group

A Moore Excavation Company

P.O. Box 789 - Fairview, OR 97024 5501 NE 223rd Ave - Fairview, OR 97024 Tel: (503) 674-0900 | Fax: (503) 674-0909 OR CCB#28397 | WA# MOOREI166BR

Change Order Proposal (#007)Project:5th Street/Kinsman Rd ExtensionDate:January 18, 2022

Description of Change(s)

Added Fiber At All Bridge Decks and Impact Panels - Not Called Out In Spec

tem	Description	Qty	Unit	Unit F	Price	E	xtension
	5th St Bridge Deck	101.00	YD	\$	51.48	\$	5,199.4
	5th St Bridge Impact Panels	71.00	YD	\$	51.48	\$	3,655.0
	Kinsman Bridge Deck	107.00	YD	\$	51.48	\$	5,508.3
	Kinsman Impact Panels	121.00	YD	\$	51.48	\$	6,229.0
	SUB TOTAL					\$	20,592.0
	8% Sub Markup					\$	1,647.3
ms, Con	FINAL TOTAL ditions, and Scope Limits/Clarification	IS				\$	22,239.3
ms, Con	FINAL TOTAL	IS				\$	22,239.3
· · · · · · · · · · · · · · · · · · ·	FINAL TOTAL	IS				\$	22,239.3



Wilsonville Concrete Products



WILSONVILLE CONCRETE PRODUCTS

Wilsonville (503) 682-2525 January 13, 2022

Quote # 22016

Salem (503) 588-1800

44 = × 1.17 = 5148

Company: Legacy Contracting

Project: 5th Street and Kinsman Rd Extension

Yardage: 200

Product pricing for this project is as follows:

Product Code		Item Description	on	UOM	Price
	FHSD4532A467	9 - HPC 4500 - 1.5" Agg. 6	5" Slump, With Air, With Fiber	CY	\$275.00
	HSD4532A467	'9 - HPC 4500, 1.5" Agg. 6	" Slump, With Air, Non Fiber	СҮ	\$231.00
Fee		Zone 1		СҮ	\$0.00
Fee		Fuel Surcharg	ge	Per Truck	\$10.00
Fee		No Concrete Washo		Per Truck	\$250.00
Fee		Oregon Gross Re	ceipts ixture	All Sales	0.0057%
MRWR (Per 1" Sl Mono Fiber @ 0.5 Fibrillated Fiber @	bs. \$9.00 9 1.5 lbs. \$11.00	Per Yard Per Yard Per Yard	Non - Chloride Non - Chloride Hot Water	\$14.00	Per 1% Per 2% Per Yard
Small Load Charg Minimum Charge	and the second se	Per Load	Miscellaneous Charges Late Delivery (After 4:00 PM) Dye Clean Up Charge Pump Back Fee	\$200.00	Per Load Per Load Per Load
Unloading Charg	es				
Stand By Time Unload Time	\$2.25 6	Per Minute Minutes Per Yard			
		Additional	Comments		
Terms - Net 30 Day	S				
Escalator Date: 1	/1/2023		Escalator Amount	· \$15.00	Per Yard
Escalator Date: 1	1/2025		Escalator Amount	., \$13.00	rei tatu

We appreciate the opportunity to quote the above mentioned project. If you have any questions regarding this quotation, please contact me at (503) 849-0079.

Frank King

This Quote is good for 30 days from the following Date:

January 13, 2022



Tonquin Trail Boardwalk Footing Installation

MEI Group

A Moore Excavation Company

P.O. Box 789 - Fairview, OR 97024 5501 NE 223rd Ave - Fairview, OR 97024 Tel: (503) 674-0900 | Fax: (503) 674-0909 OR CCB#28397 | WA# MOOREI166BR

Change Order Proposal (#011)Project:5th Street/Kinsman Rd ExtensionDate:May 31, 2022

Description of Change(s)

RFI 091 directed MEI to removed localized section of stone embankment around bent 11 & 12 of the Tonquin Trail boardwalk to facilitate the installtion of the diamond pier base; This COR reflects the added cost (per bid items) to install the diamond pier.

ltem	Description	Qty	Unit	Ur	nit Price	Ex	tension
BI-24	General Excavation	28.00	CY	\$	20.00	\$	560.00
BI-125	3/4-0 Tonquin Trail	28.00	CY	\$	98.00	\$	2,744.00
	TOTAL					\$	3,304.00
ſerms, Co	onditions, and Scope Limits/Clarification	ns					
he diamon	d pier will be installed @ bent 11 & 12 per spe	cific <mark>directions</mark> gi	iven by t	he eng	jineer in RF	1 091	
Any work ab	pove and beyond what is discussed in RFI 091	and included in	this COF	R will b	e considere	ed extra	a work
Additional	Time Requested						
	•						



Bridge Wing Wall Safety Fencing



P.O. Box 789, Fairview, Oregon 97024 5501 NE 223rd Ave, Fairview OR 97024

Tel: 503.674.0900 | Fax: 503.674.0909 OR CCB#28397 | WA# MOOREI166BR

Request for Information / Interpretation 5th Street & Kinsman Rd Extension MEI Project Number: 4627

MEI Doc Control Reference: RFI 080 Client Document Control Reference:

SUBJECT: 5th Bridge Guard Rail Requirements

DATE: February 21st, 2022

- TO: Scott Banker Resources Project Manager OTAK Inc. 808 SW Third Ave., Suite 800 Portland, OR 97204
- FROM: Paul Golden, Project Manager MEI Group

Cell: (503) 539-9824 Fax: Email: scott.banker@otak.com

Office: (503) 674-0900 Cell: (503) 849-5864

Email: paul.golden@themeigroup.com chris.philipson@themeigroup.com

NUMBER OF PAGES (w/ this cover): 1

Drawing Reference: PP-03 Specification/Document Reference: Location of Work: Kinsman Bridge Desired Response Date: ASAP Cost Impact: TBD Time/Schedule Impact: TBD

INFORMATION REQUESTED:

Sheet PP-03 Note 25 calls for a 31" height guard rail.

Oregon OSHA requires that the top-edge height of guardrails must be 42 inches, plus or minus three inches, above the walking working surface.

The guard rail is adjacent to the sidewalk on the east side of the bridge.

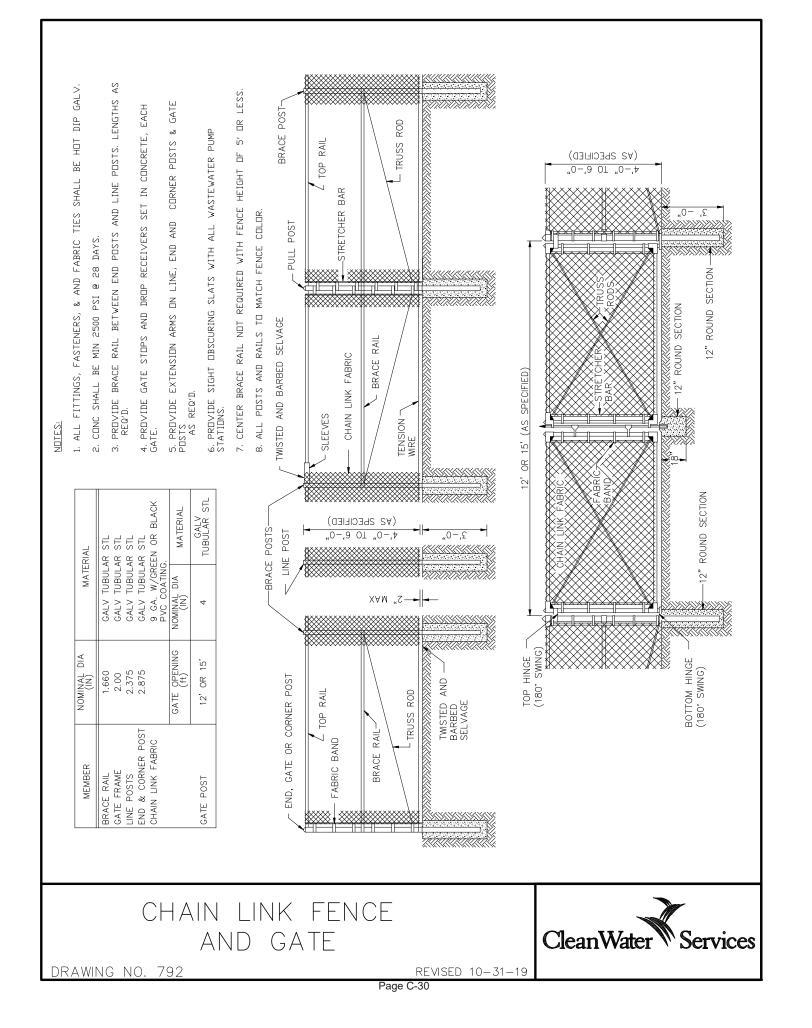
The 31" height does not appear to be legal per OSHA standards

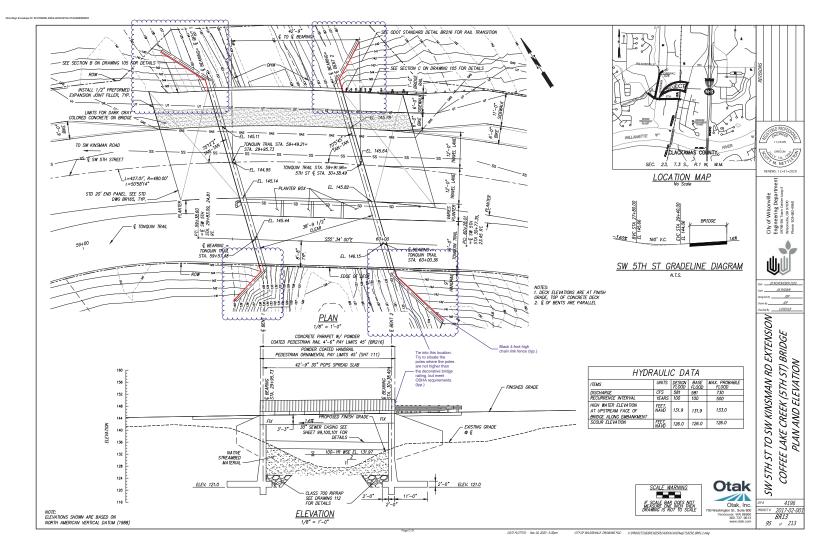
Please confirm if the height should remain 31"

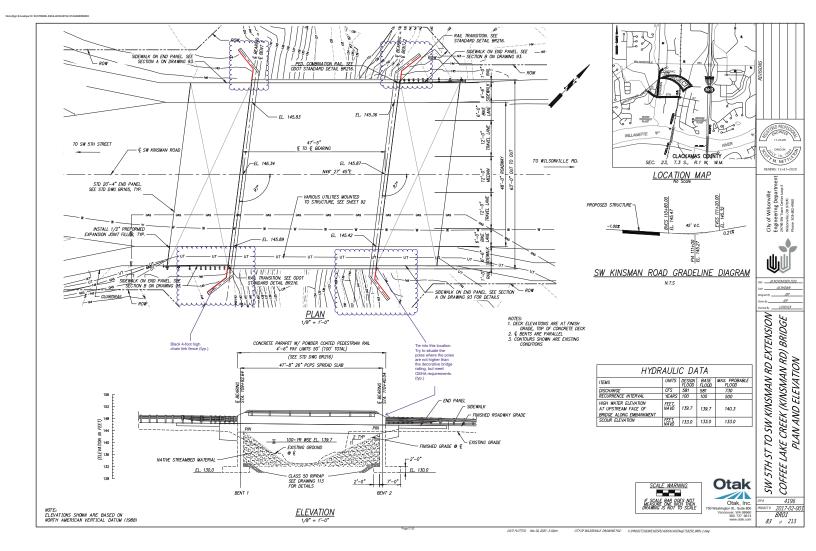
There is no guard rail called for on the west side of the bridge. There is a significant fall hazard with the wing wall of the bridge directly adjacent to the sidewalk. Please confirm if guard rail is needed or not

The guardrail is for vehicle lane departure and is required per the FHWA roadway length of need calculations, not related to OSHA requirements for pedestrians.

The city would like to add chain link fence. Please provide a proposal for installing 4-foot high black chain link fence (CWS standard detail No. 792) for each bridge. The fence locations would be from the corner for the bridge railing along the back side of the wing walls at all four corners. Please follow OSHA standards and requirements. The tops of the poles should be situated as best as possible below the decorative bridge deck railing. Confirm field location and fit with city inspector prior to placing.







MEI Group

A Moore Excavation Company

P.O. Box 789 - Fairview, OR 97024 5501 NE 223rd Ave - Fairview, OR 97024 Tel: (503) 674-0900 | Fax: (503) 674-0909 OR CCB#28397 | WA# MOOREI166BR

Change Order Proposal (#021)Project:5th Street/Kinsman Rd ExtensionDate:April 26, 2022

Description of Change(s)

Per RFI 080 response MEI was directed to install chainlink fence at the 5th Street & Kinsman Rd bridges; This COR reflects the cost to install.

ltem	Description	Qty	Unit	Unit Price	Extension
	Install Chain Link Fence 5th St & Kinsman Rd Bridge	1.00	LS	\$ 26,664.12	\$ 26,664.12
			+		
			+		
	TOTAL		+		\$ 26,664.12
Tamma A					φ 20,004.12
Terms, C	onditions, and Scope Limits/Clarification	5			
Additiona	I Time Requested				
		N/A			



MEI Group

A Moore Excavation Company P.O. Box 789 - Fairview, OR 97024 5501 NE 223rd Ave - Fairview, OR 97024 Tel: (503) 674-0900 | Fax: (503) 674-0909 OR CCB#28397 | WA# MOOREI166BR 4/25/2022



COP BREAKDOWN INFO ONLY

ITEM DESCRIPTION: RFI 080 directed MEI to install chainlink fence at the 5th street & Kinsman Rd Bridges; This COR is for the cost of the work;

Equipment	Operator Group	Quantity	Unit		Unit Cost	Extension
Tool/Crew Utility Truck (plus equip)	#REF!	0	HR	\$	17.04	\$ -
Exc Case CX130	84	0	HR	\$	68.00	\$ -
Loader Case 621E	84	0	HR	\$	53.04	\$ -
SELECT EQUIPMENT	0		HR	\$	-	\$ -
SELECT EQUIPMENT	0		HR	\$	-	\$ -
SELECT EQUIPMENT	0		HR	\$	-	\$ -
SELECT EQUIPMENT	0		HR	\$	-	\$ -
SELECT EQUIPMENT	0		HR	\$	-	\$ -
SELECT EQUIPMENT	0		HR	\$	-	\$ -
SELECT EQUIPMENT	0		HR	\$	-	\$ -
SUBTOTAL EQUIPMENT			•	•		\$ -

Labor Class Description	Quantity	Unit	Unit Cos	1	Extension
Base Labor Rates					
Project Superintendent		HR	\$ 126	.67 \$	-
Project Manager		HR	\$ 126	.67 \$	-
Project Engineer		HR	\$ 79	.60 \$	-
Project Foreman	-	HR	\$ 80	.11 \$	-
Equipment Operator Group 4	-	HR	\$ 74	.82 \$	-
Equipment Operator Group 5	-	HR	\$ 73	.17 \$	-
Laborer Group 1 (General Laborer; TCS)	-	HR	\$ 60	.88 \$	-
Laborer Group 2 (Pipe Layer; Grade Checker)	-	HR	\$ 62	.45 \$	-
Laborer Group 3 (Flagger)	-	HR	\$ 68	.00 \$	-
Truck Driver Group 2 (Wtr Truck <5,000 Gallons)	-	HR	\$ 49	.28 \$	-
Truck Driver Group 3 (10 CY+ Capacity Trucks)	-	HR	\$ 49	.28 \$	-
Overtime Labor Rates					
Project Superintendent		HR	\$ 126	.67 \$	-
Project Manager		HR	\$ 126	.67 \$	-
Project Engineer		HR	\$ 79	.60 \$	-
Project Foreman	-	HR	\$ 134	.18 \$	-
Equipment Operator Group 4	-	HR	\$ 112	.23 \$	-
Equipment Operator Group 5		HR	\$ 109	.76 \$	-
Laborer Group 1 (General Laborer; TCS)		HR	\$ 91	.32 \$	-
Laborer Group 2 (Pipe Layer; Grade Checker)		HR	\$ 93	.68 \$	-
Laborer Group 3 (Flagger)		HR	\$ 97	.31 \$	-
Truck Driver Group 2 (Wtr Truck <5,000 Gallons)		HR	\$ 73	.92 \$	-
Truck Driver Group 3 (10 CY+ Capacity Trucks)		HR	\$ 73	.92 \$	-
SUBTOTAL LABOR				\$	-

MATERIAL/OTHER	Quantity	Unit	Un	it Cost	E	ktension
			\$	-	\$	-
			\$	-	\$	-
			\$	-	\$	-
			\$	-	\$	-
	•					
SUBTOTAL MATERIAL/OTHER					Ś	-

SPECIAL SERVICES	Quantity	Unit	Un	it Cost	E	xtension
			\$	-	\$	-
			\$	-	\$	-
			\$	-	\$	-
			\$	-	\$	-
			\$	-	\$	-
SUBTOTAL SPECIAL SERVICES					\$	-

SUBCONTRACTOR	Quantity	Unit		Unit Cost		Extension
McDermott Fence	1	LS	\$	24,689.00	\$	24,689.00
			\$	-	\$	-
			\$	-	\$	-
			\$	-	\$	-
			\$	-	\$	-
SUBTOTAL SUBCONTRACTOR						24,689.00

SUMMARY

CATEGORY	COST	MARKUP %	MARKUP \$		SUBTOTAL	
EQUIPMENT	\$ -	17.00%	\$	-	\$	-
LABOR	\$ -	22.00%	\$	-	\$	-
MATERIAL/OTHER	\$ -	17.00%	\$	-	\$	-
SPECIAL SERVICES	\$ -	17.00%	\$	-	\$	-
SUBCONTRACTOR	\$ 24,689.00	8.00%	\$	1,975.12	\$	26,664.12
TOTAL	\$ 24,689.00		\$	1,975.12	\$	26,664.12
Additional Bond Premium	\$ 26,664.12	0.00%			\$	-

TOTAL AMOUNT

\$ 26,664.12

McDermott Fence & Construction, Inc.

American Fence Co. / Portland Fence Co.

9940 SE Oak St. Portland, Or 97216

Phone: (503) 655-9619 (503) 256-3060 (541) 923-5858 Fax: (503) 256-2821

OR. CCB # 201616 / WA. L & I # MCDERFC865D5 / Fed ID # 46-4151375 / WBE # 5402

PROPOSAL

04/25/22

Attn: Christopher Philipson – MEI Group Project: SW 5th Street to SW Kinsman Rd. Extension Installation Address: Wilsonville, OR

Scope of Work: Furnish and install

5th St Bridge: 100' of 4' Tall Black CL-6R Chain Link Fence attached to side of walls on each side of the bridge. Terminal Posts to be 2-7/8 DQ40, Line Posts to be 2-3/8 DQ40, Top Rail to be DQ40 and fabric to be 8-gauge finish with a 2" mesh. Side plates to be attached to structure using allthread epoxied into existing wall.

\$ 13,915.00

<u>Kinsman Bridge:</u> 60' of 4' Tall Black CL-6R Chain Link Fence attached to side of walls on each side of the bridge. Terminal Posts to be 2-7/8 DQ40, Top Rail to be DQ40 and fabric to be 8-gauge finish with a 2" mesh. Side plates to be attached to structure using allthread epoxied into existing wall.

\$ 10,774.00

Price per Scope: \$ 24,689.00

<u>Note:</u> Job bid at BOLI Prevailing wage rates Dated January 2021 as per email sent to McDermott Fence on April 20 2022

Exclusions:

- 1. All permits, engineering, testing, inspections, signage and traffic control.
- 2. Removal of spoils, Clearing, grading, grubbing, survey and staking of fence line.
- 3. Private underground utility repairs and locates, including irrigation systems.
- 4. Saw cutting, Core drilling, Concrete mow strips, Block outs & Imbeds.
- 5. Fence grounding and electrical both high and low voltage, conduit runs, wire pulls.
- 6. Any attachments and / or other materials not covered by (SCOPE) above.
- 7. Professional Liability Insurance.
- 8. Washington Sales Tax if applicable will be added to your Invoice.

Proposal good for 10 days.

Current Insurance: (Auto) 1,000,000 – (Worker Comp) 1,000,000 – (Gen. Liability) Aggregate 3,000,000 / Products and Completed Operations 2,000,000 / Each Occurrence 1,000,000 – (Umbrella) 5,000,000 Installation Floater 250,000 – Job site Accidental Pollution Coverage 1,000,000 Additional Insured Blanket Forms: CG 20 10 04/13 – CG 20 37 04/13 Additional Forms if needed will be invoiced to your project.

(Notes to Buyer)

- 1. Truck & equipment access to fence line for material delivery and installation during project.
- 2. Terms of payment; Net 15 days. (Material on hand payment required on all jobs over \$ 15,000.00 or specialty order items)
- 3. This proposal is based on normal digging conditions (price subject to change if unforeseen rock and fill material is encountered).
- 4. Specialty order materials **may** require payment in full or 50% down before shipping (based on Suppliers terms).
- 5. Contractor / owner shall provide schedule or completion date, and a reasonable amount of time to complete the work.
- 6. Add 3% for Performance and Payment Bonds.